Product Datasheet

Alpha Actinin 2 Antibody (ACTN2/3294) - Azide and BSA Free NBP3-08787

Unit Size: 100 ug

Store at -20 to -80C. Avoid freeze-thaw cycles.

www.novusbio.com



technical@novusbio.com

Protocols, Publications, Related Products, Reviews, Research Tools and Images at: www.novusbio.com/NBP3-08787

Updated 7/16/2024 v.20.1

Earn rewards for product reviews and publications.

Submit a publication at www.novusbio.com/publications Submit a review at www.novusbio.com/reviews/destination/NBP3-08787



NBP3-08787

Alpha Actinin 2 Antibody (ACTN2/3294) - Azide and BSA Free


•	,
Product Information	
Unit Size	100 ug
Concentration	1 mg/ml
Storage	Store at -20 to -80C. Avoid freeze-thaw cycles.
Clonality	Monoclonal
Clone	ACTN2/3294
Preservative	No Preservative
Isotype	IgG2b Kappa
Purity	Protein A or G purified
Buffer	10 mM PBS
Target Molecular Weight	103 kDa

Product Description	
Description	1.0 mg/ml of antibody purified from Bioreactor Concentrate by Protein A/G. Prepared in 10mM PBS WITHOUT BSA & azide. Also available at 200 ug/ml WITH BSA & azide (NBP3-07466). Antibody with azide - store at 2 to 8C. Antibody without azide - store at -20 to -80C.
Host	Mouse
Gene ID	88
Gene Symbol	ACTN2
Species	Human
Immunogen	A recombinant fragment (aa557-692) of human Alpha Actinin 2 protein (exact sequence is proprietary) (Uniprot: P35609)

Product Application Details	
Applications	Western Blot, Immunohistochemistry-Paraffin, Protein Array
Recommended Dilutions	Western Blot 1-2 ug/ml, Immunohistochemistry-Paraffin 1-2 ug/ml, Protein Array
Application Notes	Immunohistochemistry Formalin-fixed: 1-2ug/ml for 30 minutes at RT. Staining of formalin-fixed tissues requires heating tissue sections in 10mM Tris with 1mM EDTA, pH 9.0, for 45 min at 95C followed by cooling at RT for 20 minutes.

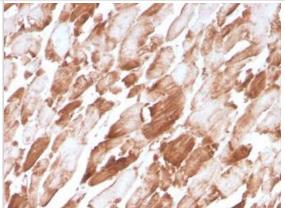
Images

Western Blot: Alpha Actinin 2 Antibody (ACTN2/3294) [NBP3-08787] - Western Blot of human skeletal muscle tissue lysates using Alpha Actinin 2 Mouse Monoclonal Antibody (ACTN2/3294).





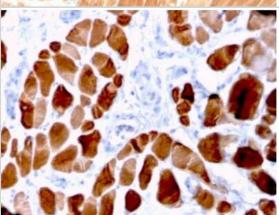
Immunohistochemistry-Paraffin: Alpha Actinin 2 Antibody (ACTN2/3294) [NBP3-08787] - Formalin-fixed, paraffin-embedded human cardiac muscle stained with Alpha Actinin 2 Mouse Monoclonal Antibody (ACTN2/3294).



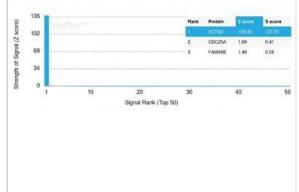
Immunohistochemistry-Paraffin: Alpha Actinin 2 Antibody (ACTN2/3294) [NBP3-08787] - Formalin-fixed, paraffin-embedded human skeletal muscle stained with Alpha Actinin 2 Mouse Monoclonal Antibody (ACTN2/3294).



Immunohistochemistry-Paraffin: Alpha Actinin 2 Antibody (ACTN2/3294) [NBP3-08787] - Formalin-fixed, paraffin-embedded human skeletal muscle stained with Alpha Actinin 2 Mouse Monoclonal Antibody (ACTN2/3294).



Protein Array: Alpha Actinin 2 Antibody (ACTN2/3294) [NBP3-08787] - Analysis of Protein Array containing more than 19,000 full-length human proteins using Alpha Actinin 2 Mouse Monoclonal Antibody (ACTN2/3294).





Novus Biologicals USA

10730 E. Briarwood Avenue Centennial, CO 80112

USA

Phone: 303.730.1950 Toll Free: 1.888.506.6887

Fax: 303.730.1966

nb-customerservice@bio-techne.com

Bio-Techne Canada

21 Canmotor Ave Toronto, ON M8Z 4E6

Canada

Phone: 905.827.6400 Toll Free: 855.668.8722 Fax: 905.827.6402

canada.inquires@bio-techne.com

Bio-Techne Ltd

19 Barton Lane Abingdon Science Park Abingdon, OX14 3NB, United Kingdom Phone: (44) (0) 1235 529449

Free Phone: 0800 37 34 15 Fax: (44) (0) 1235 533420 info.EMEA@bio-techne.com

General Contact Information

www.novusbio.com

Technical Support: nb-technical@bio-

techne.com

Orders: nb-customerservice@bio-techne.com

General: novus@novusbio.com

Products Related to NBP3-08787

HAF007 Goat anti-Mouse IgG Secondary Antibody [HRP]

NB720-B Rabbit anti-Mouse IgG (H+L) Secondary Antibody [Biotin]
NBP1-43317-0.5mg Mouse IgG2b Kappa Light Chain Isotype Control (MG2b)

NBP1-90376PEP Alpha Actinin 2 Recombinant Protein Antigen

Limitations

This product is for research use only and is not approved for use in humans or in clinical diagnosis. Primary Antibodies are guaranteed for 1 year from date of receipt.

For more information on our 100% guarantee, please visit www.novusbio.com/guarantee

Earn gift cards/discounts by submitting a review: www.novusbio.com/reviews/submit/NBP3-08787

Earn gift cards/discounts by submitting a publication using this product: www.novusbio.com/publications

