Product Datasheet

Mammaglobin A Antibody (MGB/4057R) NBP3-07306-100ug

Unit Size: 100 ug Store at 4C.

www.novusbio.com



technical@novusbio.com

Protocols, Publications, Related Products, Reviews, Research Tools and Images at: www.novusbio.com/NBP3-07306

Updated 7/16/2024 v.20.1

Earn rewards for product reviews and publications.

Submit a publication at www.novusbio.com/publications Submit a review at www.novusbio.com/reviews/destination/NBP3-07306



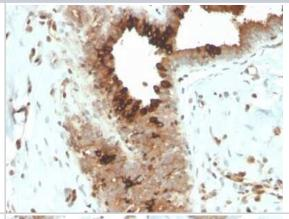
NBP3-07306-100ug

Mammaglobin A Antibody (MGB/4057R)	
Product Information	
100 ug	
0.2 mg/ml	
Store at 4C.	
Monoclonal	
MGB/4057R	
0.05% Sodium Azide	
IgG Kappa	
Protein A or G purified	
10 mM PBS with 0.05% BSA	
18 kDa	
Product Description	
200ug/ml of antibody purified from Bioreactor Concentrate by Protein A or G. Prepared in 10 mM PBS with 0.05% BSA & 0.05% azide. Also available WITHOUT BSA & azide at 1.0 mg/ml. (NBP3-08526) Antibody with azide - store at 2 to 8C. Antibody without azide - store at -20 to -80 C.	
Rabbit	
4250	
SCGB2A2	
Human	
Breast Cancer Marker	
Recombinant full-length human Mammaglobin A protein (Uniprot: Q13296)	
Immunohistochemistry-Paraffin, Protein Array	
Immunohistochemistry-Paraffin 1-2 ug/ml, Protein Array	
Immunohistochemistry (Formalin-fixed): 1-2ug/ml for 30 minutes at RT. Staining of formalin-fixed tissues requires heating tissue sections in 10mM Tris with 1mM EDTA, pH 9.0, for 45 min at 95C followed by cooling at RT for 20 minutes. Optimal dilution for a specific application should be determined.	

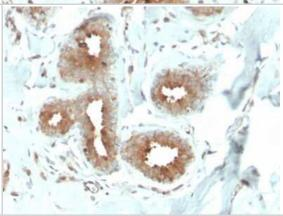


Images

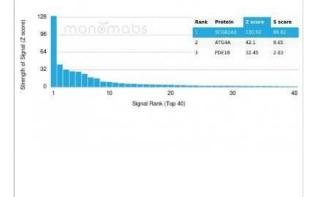
Immunohistochemistry-Paraffin: Mammaglobin A Antibody (MGB/4057R) [NBP3-07306] - Formalin-fixed, paraffin-embedded human breast carcinoma stained with Mammaglobin A Recombinant Rabbit Monoclonal Antibody (MGB/4057R).



Immunohistochemistry-Paraffin: Mammaglobin A Antibody (MGB/4057R) [NBP3-07306] - Formalin-fixed, paraffin-embedded human breast carcinoma stained with Mammaglobin A Recombinant Rabbit Monoclonal Antibody (MGB/4057R).



Protein Array: Mammaglobin A Antibody (MGB/4057R) [NBP3-07306] - Analysis of Protein Array containing >19,000 full-length human proteins using Mammaglobin A-Monospecific (SCGB2A2) Recombinant Rabbit Monoclonal Antibody (MGB/4057R).





Novus Biologicals USA

10730 E. Briarwood Avenue Centennial, CO 80112

USA

Phone: 303.730.1950 Toll Free: 1.888.506.6887

Fax: 303.730.1966

nb-customerservice@bio-techne.com

Bio-Techne Canada

21 Canmotor Ave Toronto, ON M8Z 4E6

Canada

Phone: 905.827.6400 Toll Free: 855.668.8722 Fax: 905.827.6402

canada.inquires@bio-techne.com

Bio-Techne Ltd

19 Barton Lane Abingdon Science Park Abingdon, OX14 3NB, United Kingdom Phone: (44) (0) 1235 529449

Free Phone: 0800 37 34 15 Fax: (44) (0) 1235 533420 info.EMEA@bio-techne.com

General Contact Information

www.novusbio.com

Technical Support: nb-technical@bio-

techne.com

Orders: nb-customerservice@bio-techne.com

General: novus@novusbio.com

Products Related to NBP3-07306-100ug

HAF008 Goat anti-Rabbit IgG Secondary Antibody [HRP]

NB7160 Goat anti-Rabbit IgG (H+L) Secondary Antibody [HRP]

H00004250-P01-10ug Recombinant Human Mammaglobin A GST (N-Term) Protein

1129-ER-050 ErbB2/Her2 [Unconjugated]

Limitations

This product is for research use only and is not approved for use in humans or in clinical diagnosis. Primary Antibodies are guaranteed for 1 year from date of receipt.

For more information on our 100% guarantee, please visit www.novusbio.com/guarantee

Earn gift cards/discounts by submitting a review: www.novusbio.com/reviews/submit/NBP3-07306

Earn gift cards/discounts by submitting a publication using this product: www.novusbio.com/publications

