Product Datasheet

FGF-9 Antibody - Azide and BSA Free NBP2-99548-100ul

Unit Size: 100 ul

Store at 4C short term. Aliquot and store at -20C long term. Avoid freeze-thaw cycles.

www.novusbio.com



technical@novusbio.com

Protocols, Publications, Related Products, Reviews, Research Tools and Images at: www.novusbio.com/NBP2-99548

Updated 2/26/2025 v.20.1

Earn rewards for product reviews and publications.

Submit a publication at www.novusbio.com/publications Submit a review at www.novusbio.com/reviews/destination/NBP2-99548



NBP2-99548-100ul

FGF-9 Antibody - Azide and BSA Free

Product Information	
Unit Size	100 ul
Concentration	Please see the vial label for concentration. If unlisted please contact technical services.
Storage	Store at 4C short term. Aliquot and store at -20C long term. Avoid freeze-thaw cycles.
Clonality	Polyclonal
Preservative	No Preservative
Isotype	IgG
Purity	Antigen and protein A Affinity-purified
Buffer	0.2 um filtered solution in PBS

Product Description	
Description	This antibody can be stored at 2C to 8C for one month without detectable loss of activity. Antibody products are stable for twelve months from date of receipt when stored at -20C to -80C. Avoid repeated freeze-thaw cycles.
Host	Rabbit
Gene ID	2254
Gene Symbol	FGF9
Species	Human, Mouse, Rat
Immunogen	Produced in rabbits immunized with a synthetic peptide corresponding to the center region of the Human FGF-9
1	

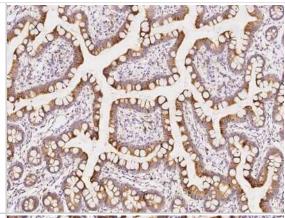
Product Application Details	
Applications	Immunohistochemistry, Immunohistochemistry-Paraffin
Recommended Dilutions	Immunohistochemistry 1:500-1:2000, Immunohistochemistry-Paraffin 1:500-1:2000

Images

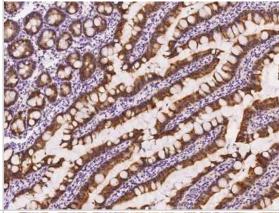
Immunohistochemistry-Paraffin: FGF-9 Antibody [NBP2-99548] - Staining FGF-9 in rat small intestine with rabbit polyclonal antibody at 1:1000 dilution.



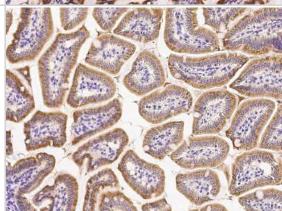
Immunohistochemistry-Paraffin: FGF-9 Antibody [NBP2-99548] - Staining FGF-9 in human brain with rabbit polyclonal antibody at 1:1000 dilution.



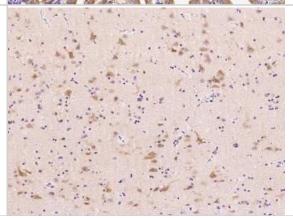
Immunohistochemistry-Paraffin: FGF-9 Antibody [NBP2-99548] - Staining FGF-9 in human small intestine with rabbit polyclonal antibody at 1:1000 dilution.



Immunohistochemistry-Paraffin: FGF-9 Antibody [NBP2-99548] - Staining FGF-9 in mouse brain with rabbit polyclonal antibody at 1:1000 dilution.



Immunohistochemistry-Paraffin: FGF-9 Antibody [NBP2-99548] - Staining FGF-9 in mouse small intestine with rabbit polyclonal antibody at 1:1000 dilution.





Novus Biologicals USA

10730 E. Briarwood Avenue Centennial, CO 80112

USA

Phone: 303.730.1950 Toll Free: 1.888.506.6887

Fax: 303.730.1966

nb-customerservice@bio-techne.com

Bio-Techne Canada

21 Canmotor Ave Toronto, ON M8Z 4E6

Canada

Phone: 905.827.6400 Toll Free: 855.668.8722 Fax: 905.827.6402

canada.inquires@bio-techne.com

Bio-Techne Ltd

19 Barton Lane Abingdon Science Park Abingdon, OX14 3NB, United Kingdom Phone: (44) (0) 1235 529449

Free Phone: 0800 37 34 15 Fax: (44) (0) 1235 533420 info.EMEA@bio-techne.com

General Contact Information

www.novusbio.com

Technical Support: nb-technical@bio-

techne.com

Orders: nb-customerservice@bio-techne.com

General: novus@novusbio.com

Products Related to NBP2-99548-100ul

HAF008 Goat anti-Rabbit IgG Secondary Antibody [HRP]

NB7160 Goat anti-Rabbit IgG (H+L) Secondary Antibody [HRP]

NBP2-24891 Rabbit IgG Isotype Control

NBP2-35196-5ug Recombinant Rat FGF-9 Protein

Limitations

This product is for research use only and is not approved for use in humans or in clinical diagnosis. Primary Antibodies are guaranteed for 1 year from date of receipt.

For more information on our 100% guarantee, please visit www.novusbio.com/guarantee

Earn gift cards/discounts by submitting a review: www.novusbio.com/reviews/submit/NBP2-99548

Earn gift cards/discounts by submitting a publication using this product: www.novusbio.com/publications

