Product Datasheet

Von Willebrand Factor Antibody (111) - Azide and BSA Free NBP2-89724-100ul

Unit Size: 100 ul

Store at 4C short term. Aliquot and store at -20C long term. Avoid freeze-thaw cycles.

www.novusbio.com



technical@novusbio.com

Publications: 1

Protocols, Publications, Related Products, Reviews, Research Tools and Images at: www.novusbio.com/NBP2-89724

Updated 2/26/2025 v.20.1

Earn rewards for product reviews and publications.

Submit a publication at www.novusbio.com/publications Submit a review at www.novusbio.com/reviews/destination/NBP2-89724



NBP2-89724-100ul

Von Willebrand Factor Antibody (111) - Azide and BSA Free

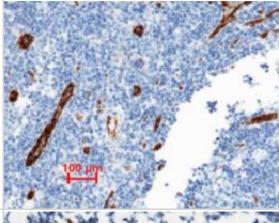
Von Willebrand Factor Antibody (111) - Azide and BSA Free	
Product Information	
Unit Size	100 ul
Concentration	Please see the vial label for concentration. If unlisted please contact technical services.
Storage	Store at 4C short term. Aliquot and store at -20C long term. Avoid freeze-thaw cycles.
Clonality	Monoclonal
Clone	111
Preservative	No Preservative
Isotype	IgG
Purity	Protein A purified
Buffer	0.2 um filtered solution in PBS
Product Description	
Description	This antibody can be stored at 2C-8C for one month without detectable loss of activity. Antibody products are stable for twelve months from date of receipt when stored at -20C to -80C. Avoid repeated freeze-thaw cycles.
Host	Rabbit
Gene ID	7450
Gene Symbol	VWF
Species	Human
Immunogen	This antibody was obtained from a rabbit immunized with purified, recombinant Human Von Willebrand Factor (Accession#: AAB59458.1; Met1-Lys2813).
Product Application Details	
Applications	ELISA, Immunohistochemistry, Immunohistochemistry-Paraffin, Sandwich ELISA Detection
Recommended Dilutions	ELISA 1:5000-1:10000, Immunohistochemistry, Immunohistochemistry-Paraffin 1:500-1:2000, Sandwich ELISA Detection
Application Notes	This antibody will detect Human Von Willebrand Factor in ELISA pair set (Catalog: # NBP2-79292). In a sandwich ELISA, it can be used as a detection antibody when paired with (Catalog: # NBP3-06543)



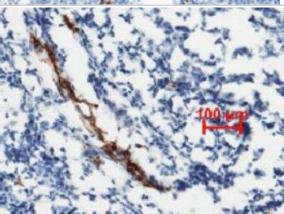
antibody when paired with (Catalog: # NBP3-06542).

Images

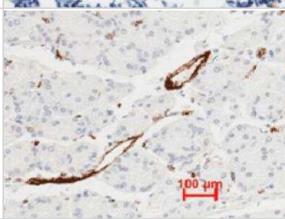
Immunohistochemistry-Paraffin: Von Willebrand Factor Antibody (111) [NBP2-89724] - Staining of human lymphonode showing blood vessel staining (1:1000).



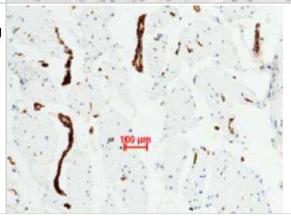
Immunohistochemistry-Paraffin: Von Willebrand Factor Antibody (111) [NBP2-89724] - Staining of human tonsil showing blood vessel staining (1:1000).



Immunohistochemistry-Paraffin: Von Willebrand Factor Antibody (111) [NBP2-89724] - Staining of human stomach showing blood vessel staining (1:1000).



Immunohistochemistry-Paraffin: Von Willebrand Factor Antibody (111) [NBP2-89724] - Staining of human muscle showing blood vessel staining (1:1000).



Publications

Telle MR, Snyder KC, Oikawa K Et al. Development and validation of methods to visualize conventional aqueous outflow pathways in canine primary angle closure glaucoma Veterinary ophthalmology Sep 28 2021 12:00AM [PMID: 34581493]





Novus Biologicals USA

10730 E. Briarwood Avenue Centennial, CO 80112 USA

Phone: 303.730.1950 Toll Free: 1.888.506.6887

Fax: 303.730.1966

nb-customerservice@bio-techne.com

Bio-Techne Canada

21 Canmotor Ave Toronto, ON M8Z 4E6

Canada

Phone: 905.827.6400 Toll Free: 855.668.8722 Fax: 905.827.6402

canada.inquires@bio-techne.com

Bio-Techne Ltd

19 Barton Lane Abingdon Science Park Abingdon, OX14 3NB, United Kingdom

Phone: (44) (0) 1235 529449 Free Phone: 0800 37 34 15 Fax: (44) (0) 1235 533420 info.EMEA@bio-techne.com

General Contact Information

www.novusbio.com

Technical Support: nb-technical@bio-

techne.com

Orders: nb-customerservice@bio-techne.com

General: novus@novusbio.com

Products Related to NBP2-89724-100ul

HAF008 Goat anti-Rabbit IgG Secondary Antibody [HRP]

NB7160 Goat anti-Rabbit IgG (H+L) Secondary Antibody [HRP]

NBP2-24891 Rabbit IgG Isotype Control

NBP1-84762PEP Von Willebrand Factor Recombinant Protein Antigen

Limitations

This product is for research use only and is not approved for use in humans or in clinical diagnosis. Primary Antibodies are guaranteed for 1 year from date of receipt.

For more information on our 100% guarantee, please visit www.novusbio.com/guarantee

Earn gift cards/discounts by submitting a review: www.novusbio.com/reviews/submit/NBP2-89724

Earn gift cards/discounts by submitting a publication using this product: www.novusbio.com/publications

