Product Datasheet

Golgin 97 Antibody - BSA Free NBP2-81753

Unit Size: 0.1 mg

Store at 4C short term. Aliquot and store at -20C long term. Avoid freeze-thaw cycles.

www.novusbio.com



technical@novusbio.com

Protocols, Publications, Related Products, Reviews, Research Tools and Images at: www.novusbio.com/NBP2-81753

Updated 10/19/2023 v.20.1

Earn rewards for product reviews and publications.

Submit a publication at www.novusbio.com/publications Submit a review at www.novusbio.com/reviews/destination/NBP2-81753



NBP2-81753

Golgin 97 Antibody - BSA Free

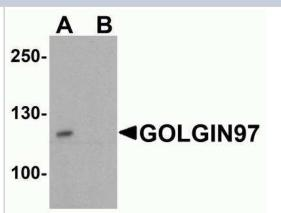
Golgin 97 Antibody - BSA Free	
Product Information	
Unit Size	0.1 mg
Concentration	1 mg/ml
Storage	Store at 4C short term. Aliquot and store at -20C long term. Avoid freeze-thaw cycles.
Clonality	Polyclonal
Preservative	0.02% Sodium Azide
Isotype	IgG
Purity	Peptide affinity purified
Buffer	PBS
Target Molecular Weight	120 kDa
Product Description	
Host	Rabbit
Gene ID	2800
Gene Symbol	GOLGA1
Species	Human, Mouse, Rat
Specificity/Sensitivity	GOLGIN97 antibody is human, mouse and rat reactive. At least two isoforms of GOLGIN97 are known to exist; this antibody will detect only the longer isoform. GOLGIN97 antibody is predicted to not cross-react with other GOLGIN family proteins.
Immunogen	Golgin 97 antibody was raised against a 17 amino acid peptide near the amino terminus of human Golgin 97. The immunogen is located within amino acids 30 - 80 of Golgin 97. Amino Acid Squence: DFASDGSSSREDLSSQL
Product Application Details	
Applications	Western Blot, ELISA, Immunocytochemistry/ Immunofluorescence, Immunohistochemistry, Immunohistochemistry-Paraffin
Recommended Dilutions	Western Blot 1-2 ug/ml, ELISA, Immunohistochemistry 5 ug/ml, Immunocytochemistry/ Immunofluorescence 20 ug/ml, Immunohistochemistry-



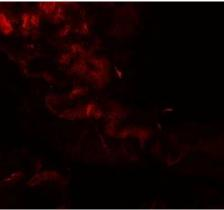
Paraffin

Images

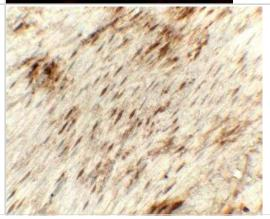
Western Blot: Golgin 97 Antibody [NBP2-81753] - Western blot analysis of Golgin 97 in human stomach tissue lysate with Golgin 97 antibody at 1 ug/ml in (A) the absence and (B) the presence of blocking petpide.



Immunocytochemistry/Immunofluorescence: Golgin 97 Antibody [NBP2-81753] - Immunofluorescence of Golgin 97 in rat stomach tissue with Golgin 97 antibody at 20 ug/mL.



Immunohistochemistry: Golgin 97 Antibody [NBP2-81753] - Immunohistochemistry of Golgin 97 in rat stomach tissue with Golgin 97 antibody at 5 ug/mL.





Novus Biologicals USA

10730 E. Briarwood Avenue Centennial, CO 80112

USA

Phone: 303.730.1950 Toll Free: 1.888.506.6887

Fax: 303.730.1966

nb-customerservice@bio-techne.com

Bio-Techne Canada

21 Canmotor Ave Toronto, ON M8Z 4E6

Canada

Phone: 905.827.6400 Toll Free: 855.668.8722 Fax: 905.827.6402

canada.inquires@bio-techne.com

Bio-Techne Ltd

19 Barton Lane Abingdon Science Park Abingdon, OX14 3NB, United Kingdom Phone: (44) (0) 1235 529449

Free Phone: 0800 37 34 15 Fax: (44) (0) 1235 533420 info.EMEA@bio-techne.com

General Contact Information

www.novusbio.com

Technical Support: nb-technical@bio-

techne.com

Orders: nb-customerservice@bio-techne.com

General: novus@novusbio.com

Products Related to NBP2-81753

HAF008 Goat anti-Rabbit IgG Secondary Antibody [HRP]

NB7160 Goat anti-Rabbit IgG (H+L) Secondary Antibody [HRP]

NBP2-24891 Rabbit IgG Isotype Control

H00002800-P01-2ug Recombinant Human Golgin 97 GST (N-Term) Protein

Limitations

This product is for research use only and is not approved for use in humans or in clinical diagnosis. Primary Antibodies are guaranteed for 1 year from date of receipt.

For more information on our 100% guarantee, please visit www.novusbio.com/guarantee

Earn gift cards/discounts by submitting a review: www.novusbio.com/reviews/submit/NBP2-81753

Earn gift cards/discounts by submitting a publication using this product: www.novusbio.com/publications

