Product Datasheet

IL-18 BPa/IL18BP Antibody - BSA Free NBP2-38481

Unit Size: 0.1 ml

Store at 4C short term. Aliquot and store at -20C long term. Avoid freeze-thaw cycles.

www.novusbio.com



technical@novusbio.com

Publications: 1

Protocols, Publications, Related Products, Reviews, Research Tools and Images at: www.novusbio.com/NBP2-38481

Updated 3/2/2025 v.20.1

Earn rewards for product reviews and publications.

Submit a publication at www.novusbio.com/publications
Submit a review at www.novusbio.com/reviews/destination/NBP2-38481



NBP2-38481

IL-18 BPa/IL18BP Antibody - BSA Free

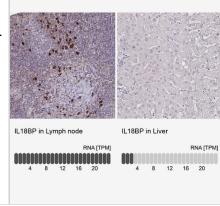
IL-10 BFA/IL10BF Allibody - BSA Flee	
Product Information	
Unit Size	0.1 ml
Concentration	Concentrations vary lot to lot. See vial label for concentration. If unlisted please contact technical services.
Storage	Store at 4C short term. Aliquot and store at -20C long term. Avoid freeze-thaw cycles.
Clonality	Polyclonal
Preservative	0.02% Sodium Azide
Isotype	IgG
Purity	Immunogen affinity purified
Buffer	PBS (pH 7.2) and 40% Glycerol
Product Description	
Host	Rabbit
Gene ID	10068
Gene Symbol	IL18BP
Species	Human
Immunogen	This antibody was developed against a recombinant protein corresponding to amino acids: RLWEGSTSRERGSTGTQLCKALVLEQLTPALHSTNFSCVLVDPEQVVQRHVVL AQLWAGLRATLPPTQEALPSSHSSPQQQG
Product Application Details	
Applications	Immunohistochemistry, Immunohistochemistry-Paraffin
Recommended Dilutions	Immunohistochemistry 1:500 - 1:1000, Immunohistochemistry-Paraffin 1:500 - 1:1000

For IHC-Paraffin, HIER pH 6 retrieval is recommended.

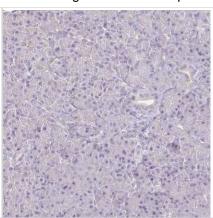
Images

Application Notes

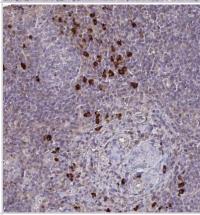
Immunohistochemistry-Paraffin: IL-18 BPa/IL18BP Antibody [NBP2-38481] - analysis in human lymph node and liver tissues using NBP2-38481 antibody. Corresponding IL18BP RNA-seq data are presented for the same tissues.



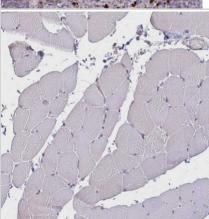
Immunohistochemistry-Paraffin: IL-18 BPa/IL18BP Antibody [NBP2-38481] - Staining of human pancreas shows low expression as expected.



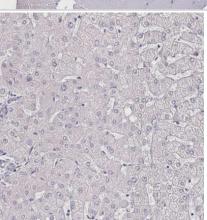
Immunohistochemistry-Paraffin: IL-18 BPa/IL18BP Antibody [NBP2-38481] -Staining of human lymph node shows strong cytoplasmic positivity in non-germinal center cells.



Immunohistochemistry-Paraffin: IL-18 BPa/IL18BP Antibody [NBP2-38481] -Staining of human skeletal muscle shows no positivity in myocytes.



Immunohistochemistry-Paraffin: IL-18 BPa/IL18BP Antibody [NBP2-38481] -Staining of human liver shows no cytoplasmic positivity in hepatocytes.



Publications

Lin C, Chao H, Li Z et al. Omega-3 fatty acids regulate NLRP3 inflammasome activation and prevent behavior deficits after traumatic brain injury Exp Neurol. 2017-04-01 [PMID: 28077340] (IF/IHC, Human)





Novus Biologicals USA

10730 E. Briarwood Avenue Centennial, CO 80112

USA

Phone: 303.730.1950 Toll Free: 1.888.506.6887

Fax: 303.730.1966

nb-customerservice@bio-techne.com

Bio-Techne Canada

21 Canmotor Ave Toronto, ON M8Z 4E6

Canada

Phone: 905.827.6400 Toll Free: 855.668.8722 Fax: 905.827.6402

canada.inquires@bio-techne.com

Bio-Techne Ltd

19 Barton Lane Abingdon Science Park Abingdon, OX14 3NB, United Kingdom Phone: (44) (0) 1235 529449

Free Phone: 0800 37 34 15 Fax: (44) (0) 1235 533420 info.EMEA@bio-techne.com

General Contact Information

www.novusbio.com

Technical Support: nb-technical@bio-

techne.com

Orders: nb-customerservice@bio-techne.com

General: novus@novusbio.com

Products Related to NBP2-38481

NBP2-38481PEP IL-18 BPa/IL18BP Recombinant Protein Antigen

HAF008 Goat anti-Rabbit IgG Secondary Antibody [HRP]

NB7160 Goat anti-Rabbit IgG (H+L) Secondary Antibody [HRP]

NBP2-24891 Rabbit IgG Isotype Control

Limitations

This product is for research use only and is not approved for use in humans or in clinical diagnosis. Primary Antibodies are guaranteed for 1 year from date of receipt.

For more information on our 100% guarantee, please visit www.novusbio.com/guarantee

Earn gift cards/discounts by submitting a review: www.novusbio.com/reviews/submit/NBP2-38481

Earn gift cards/discounts by submitting a publication using this product: www.novusbio.com/publications

