Product Datasheet

IL-3R alpha/CD123 Antibody (8E11C5) - BSA Free NBP2-37354

Unit Size: 0.1 ml

Store at 4C short term. Aliquot and store at -20C long term. Avoid freeze-thaw cycles.

www.novusbio.com



technical@novusbio.com

Protocols, Publications, Related Products, Reviews, Research Tools and Images at: www.novusbio.com/NBP2-37354

Updated 10/23/2024 v.20.1

Earn rewards for product reviews and publications.

Submit a publication at www.novusbio.com/publications Submit a review at www.novusbio.com/reviews/destination/NBP2-37354



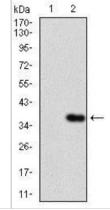
NBP2-37354

IL-3R alpha/CD123 Antibody (8E11C5) - BSA Free

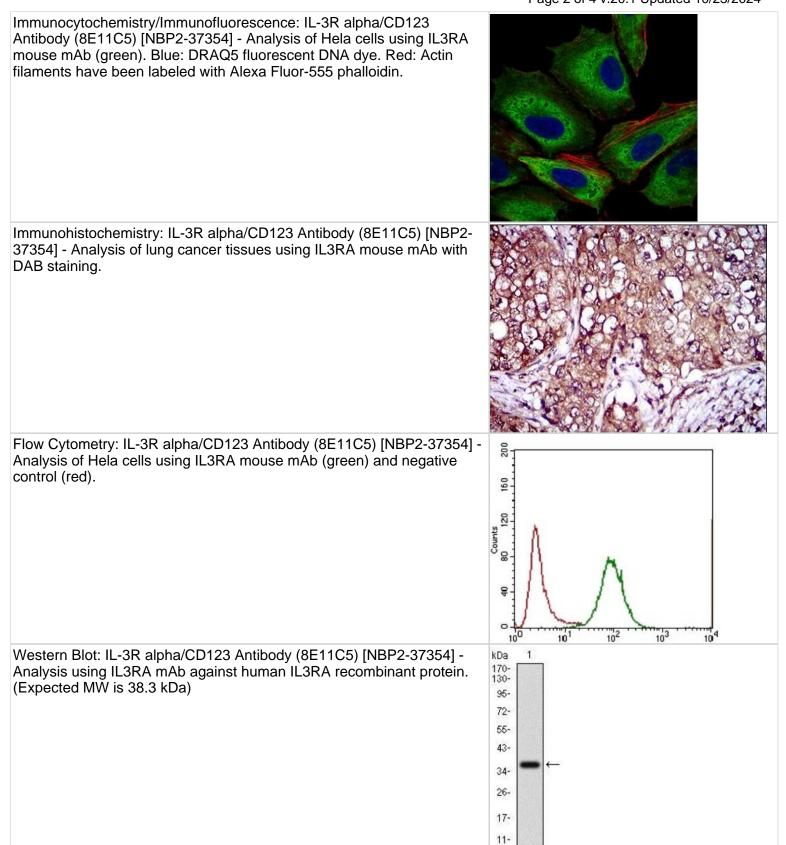
Product Information	
Unit Size	0.1 ml
Concentration	1 mg/ml
Storage	Store at 4C short term. Aliquot and store at -20C long term. Avoid freeze-thaw cycles.
Clonality	Monoclonal
Clone	8E11C5
Preservative	0.05% Sodium Azide
Isotype	lgG1
Purity	Protein G purified
Buffer	PBS
Target Molecular Weight	43.3 kDa
Product Description	
Host	Mouse
Gene ID	3563
Gene Symbol	IL3RA
Species	Human
Immunogen	Purified recombinant fragment of human IL-3R alpha/CD123 (AA: 200-305) expressed in E. Coli.
Product Application Details	
Applications	Western Blot, ELISA, Flow Cytometry, Immunocytochemistry/ Immunofluorescence, Immunohistochemistry, Immunohistochemistry-Paraffin, CyTOF-ready
Recommended Dilutions	Western Blot 1:500 - 1:2000, Flow Cytometry 1:200 - 1:400, ELISA 1:10000, Immunohistochemistry 1:200 - 1:1000, Immunocytochemistry/ Immunofluorescence 1:200 - 1:1000, Immunohistochemistry-Paraffin 1:200 - 1:1000, CyTOF-ready
Application Notes	This antibody is Cytof ready.

Images

Western Blot: IL-3R alpha/CD123 Antibody (8E11C5) [NBP2-37354] -Analysis using IL3RA mAb against HEK293 (1) and IL3RA (AA: 200-305)-hIgGFc transfected HEK293 (2) cell lysate.

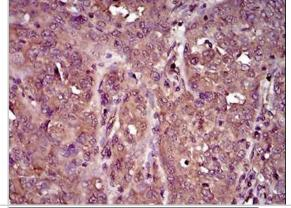


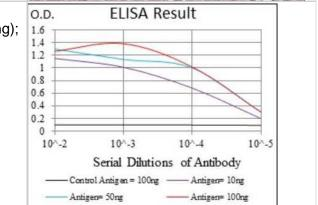






Immunohistochemistry-Paraffin: IL-3R alpha/CD123 Antibody (8E11C5) [NBP2-37354] - Analysis of ovarian cancer tissues using IL3RA mouse mAb with DAB staining.





ELISA: IL-3R alpha/CD123 Antibody (8E11C5) [NBP2-37354] - Red: Control Antigen (100ng); Purple: Antigen (10ng); Green: Antigen (50ng); Blue: Antigen (100ng);





Novus Biologicals USA

10730 E. Briarwood Avenue Centennial, CO 80112 USA Phone: 303.730.1950 Toll Free: 1.888.506.6887 Fax: 303.730.1966 nb-customerservice@bio-techne.com

Bio-Techne Canada

21 Canmotor Ave Toronto, ON M8Z 4E6 Canada Phone: 905.827.6400 Toll Free: 855.668.8722 Fax: 905.827.6402 canada.inquires@bio-techne.com

Bio-Techne Ltd

19 Barton Lane Abingdon Science Park Abingdon, OX14 3NB, United Kingdom Phone: (44) (0) 1235 529449 Free Phone: 0800 37 34 15 Fax: (44) (0) 1235 533420 info.EMEA@bio-techne.com

General Contact Information

www.novusbio.com Technical Support: nb-technical@biotechne.com Orders: nb-customerservice@bio-techne.com General: novus@novusbio.com

Products Related to NBP2-37354

HAF007	Goat anti-Mouse IgG Secondary Antibody [HRP]
NB720-B	Rabbit anti-Mouse IgG (H+L) Secondary Antibody [Biotin]
NBP1-97005-0.5mg	Mouse IgG1 Isotype Control (MG1)
NBP3-18359-10ug	Recombinant Mouse IL-3R alpha/CD123 hlgG-His Protein

Limitations

This product is for research use only and is not approved for use in humans or in clinical diagnosis. Primary Antibodies are guaranteed for 1 year from date of receipt.

For more information on our 100% guarantee, please visit www.novusbio.com/guarantee

Earn gift cards/discounts by submitting a review: www.novusbio.com/reviews/submit/NBP2-37354

Earn gift cards/discounts by submitting a publication using this product: www.novusbio.com/publications

www.novusbio.com

