Product Datasheet

Calcitonin Antibody (SP17) NBP2-26483-0.1ml

Unit Size: 0.1 ml Store at 4C.

www.novusbio.com



technical@novusbio.com

Protocols, Publications, Related Products, Reviews, Research Tools and Images at: www.novusbio.com/NBP2-26483

Updated 10/23/2024 v.20.1

Earn rewards for product reviews and publications.

Submit a publication at www.novusbio.com/publications
Submit a review at www.novusbio.com/reviews/destination/NBP2-26483



NBP2-26483-0.1ml

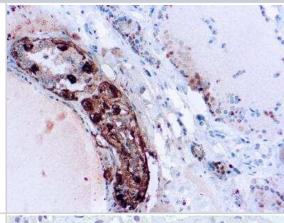
Calcitonin Antibody (SP17)

Calcionin Antibody (or 17)	
Product Information	
Unit Size	0.1 ml
Concentration	This product is unpurified. The exact concentration of antibody is not quantifiable.
Storage	Store at 4C.
Clonality	Monoclonal
Clone	SP17
Preservative	0.05% Sodium Azide
Isotype	IgG
Purity	Tissue culture supernatant
Buffer	Tissue culture supernatant
Product Description	
Host	Rabbit
Gene ID	796
Gene Symbol	CALCA
Species	Human
Immunogen	Synthetic human calcitonin 1-32 amino acid peptide.
Product Application Details	
Applications	Immunohistochemistry, Immunohistochemistry-Paraffin
Recommended Dilutions	Immunohistochemistry 1:25-1:50, Immunohistochemistry-Paraffin 1:25-1:50
Application Notes	IHC-P: recommended pretreatment of citrate buffer, pH 6.0. Recommended incubation time of 30-60 min at RT.

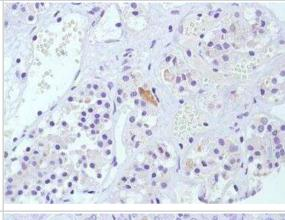


Images

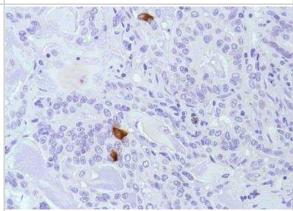
Immunohistochemistry-Paraffin: Calcitonin Antibody (SP17) [NBP2-26483] - Formalin fixed paraffin embedded human thyroid medullary carcinoma stained with Calcitonin antibody (NBP2-26483).



Immunohistochemistry-Paraffin: Calcitonin Antibody (SP17) [NBP2-26483] - Human Pituitary.



Immunohistochemistry-Paraffin: Calcitonin Antibody (SP17) [NBP2-26483] - Human Lung Adenocarcinoma.





Novus Biologicals USA

10730 E. Briarwood Avenue Centennial, CO 80112

USA

Phone: 303.730.1950 Toll Free: 1.888.506.6887

Fax: 303.730.1966

nb-customerservice@bio-techne.com

Bio-Techne Canada

21 Canmotor Ave Toronto, ON M8Z 4E6

Canada

Phone: 905.827.6400 Toll Free: 855.668.8722 Fax: 905.827.6402

canada.inquires@bio-techne.com

Bio-Techne Ltd

19 Barton Lane Abingdon Science Park Abingdon, OX14 3NB, United Kingdom Phone: (44) (0) 1235 529449

Free Phone: 0800 37 34 15 Fax: (44) (0) 1235 533420 info.EMEA@bio-techne.com

General Contact Information

www.novusbio.com

Technical Support: nb-technical@bio-

techne.com

Orders: nb-customerservice@bio-techne.com

General: novus@novusbio.com

Products Related to NBP2-26483-0.1ml

HAF008 Goat anti-Rabbit IgG Secondary Antibody [HRP]

NB7160 Goat anti-Rabbit IgG (H+L) Secondary Antibody [HRP]

NBP2-24891 Rabbit IgG Isotype Control

H00000796-Q01-10ug Recombinant Human Calcitonin GST (N-Term) Protein

Limitations

This product is for research use only and is not approved for use in humans or in clinical diagnosis. Primary Antibodies are guaranteed for 1 year from date of receipt.

For more information on our 100% guarantee, please visit www.novusbio.com/guarantee

Earn gift cards/discounts by submitting a review: www.novusbio.com/reviews/submit/NBP2-26483

Earn gift cards/discounts by submitting a publication using this product: www.novusbio.com/publications

