# **Product Datasheet**

# ZNF597 Antibody - BSA Free NBP2-21033

Unit Size: 0.1 ml

Aliquot and store at -20C or -80C. Avoid freeze-thaw cycles.

www.novusbio.com



technical@novusbio.com

Protocols, Publications, Related Products, Reviews, Research Tools and Images at: www.novusbio.com/NBP2-21033

Updated 2/23/2025 v.20.1

Earn rewards for product reviews and publications.

Submit a publication at www.novusbio.com/publications
Submit a review at www.novusbio.com/reviews/destination/NBP2-21033



# NBP2-21033

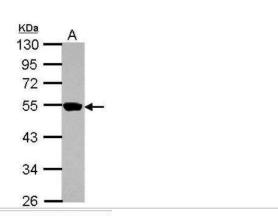
ZNF597 Antibody - BSA Free

0.1 ml
Concentrations vary lot to lot. See vial label for concentration. If unlisted please contact technical services.
Aliquot and store at -20C or -80C. Avoid freeze-thaw cycles.
Polyclonal
0.01% Thimerosal
IgG
Antigen Affinity-purified
0.1M Tris (pH 7), 0.1M Glycine, 20% Glycerol
48 kDa
Rabbit
146434
ZNF597
Human
Recombinant protein encompassing a sequence within the center region of human ZNF597. The exact sequence is proprietary.
Western Blot, Immunocytochemistry/ Immunofluorescence
Western Blot 1:500-1:3000, Immunocytochemistry/ Immunofluorescence 1:100-

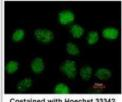


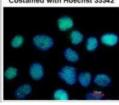
# **Images**

Western Blot: ZNF597 Antibody [NBP2-21033] - Sample (30 ug of whole cell lysate) A: A431 10% SDS PAGE diluted at 1:1000



Immunocytochemistry/Immunofluorescence: ZNF597 Antibody [NBP2-21033] - Analysis of paraformaldehyde-fixed A431, using ZNF597 antibody at 1:500 dilution







## **Novus Biologicals USA**

10730 E. Briarwood Avenue Centennial, CO 80112

USA

Phone: 303.730.1950 Toll Free: 1.888.506.6887

Fax: 303.730.1966

nb-customerservice@bio-techne.com

#### **Bio-Techne Canada**

21 Canmotor Ave Toronto, ON M8Z 4E6

Canada

Phone: 905.827.6400 Toll Free: 855.668.8722 Fax: 905.827.6402

canada.inquires@bio-techne.com

#### **Bio-Techne Ltd**

19 Barton Lane Abingdon Science Park Abingdon, OX14 3NB, United Kingdom Phone: (44) (0) 1235 529449

Free Phone: 0800 37 34 15 Fax: (44) (0) 1235 533420 info.EMEA@bio-techne.com

#### **General Contact Information**

www.novusbio.com

Technical Support: nb-technical@bio-

techne.com

Orders: nb-customerservice@bio-techne.com

General: novus@novusbio.com

## **Products Related to NBP2-21033**

HAF008 Goat anti-Rabbit IgG Secondary Antibody [HRP]

NB7160 Goat anti-Rabbit IgG (H+L) Secondary Antibody [HRP]

NBP2-24891 Rabbit IgG Isotype Control

H00146434-P01-10ug Recombinant Human ZNF597 GST (N-Term) Protein

#### Limitations

This product is for research use only and is not approved for use in humans or in clinical diagnosis. Primary Antibodies are guaranteed for 1 year from date of receipt.

For more information on our 100% guarantee, please visit www.novusbio.com/guarantee

Earn gift cards/discounts by submitting a review: www.novusbio.com/reviews/submit/NBP2-21033

Earn gift cards/discounts by submitting a publication using this product: www.novusbio.com/publications

