Product Datasheet

CXCR1/IL-8RA Antibody - BSA Free NBP2-16043

Unit Size: 0.1 ml

Aliquot and store at -20C or -80C. Avoid freeze-thaw cycles.

www.novusbio.com



technical@novusbio.com

Reviews: 1 Publications: 4

Protocols, Publications, Related Products, Reviews, Research Tools and Images at: www.novusbio.com/NBP2-16043

Updated 2/23/2025 v.20.1

Earn rewards for product reviews and publications.

Submit a publication at www.novusbio.com/publications Submit a review at www.novusbio.com/reviews/destination/NBP2-16043



NBP2-16043

CXCR1/IL-8RA Antibody - BSA Free

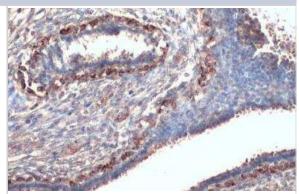
CXCR1/IL-8RA Antibody - BSA Free	
Product Information	
Unit Size	0.1 ml
Concentration	Concentrations vary lot to lot. See vial label for concentration. If unlisted please contact technical services.
Storage	Aliquot and store at -20C or -80C. Avoid freeze-thaw cycles.
Clonality	Polyclonal
Preservative	0.025% Proclin 300
Isotype	IgG
Purity	Antigen Affinity-purified
Buffer	PBS (pH 7), 20% Glycerol
Target Molecular Weight	40 kDa
Product Description	
Host	Rabbit
Gene ID	3577
Gene Symbol	CXCR1
Species	Human, Mouse
Immunogen	Carrier-protein conjugated synthetic peptide encompassing a sequence within the C-terminus region of human CXCR1/IL-8RA. The exact sequence is proprietary.
Product Application Details	
Applications	Western Blot, Immunocytochemistry/ Immunofluorescence, Immunohistochemistry, Immunohistochemistry-Frozen, Immunohistochemistry-Paraffin
Recommended Dilutions	Western Blot Reported in (PMID: 29869715)., Immunohistochemistry 1:100-1:1000, Immunocytochemistry/ Immunofluorescence 1:100-1:1000, Immunohistochemistry-Paraffin 1:100-1:1000, Immunohistochemistry-Frozen



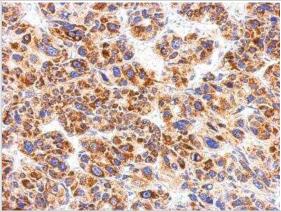
Assay dependent

Images

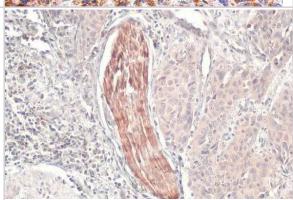
Immunohistochemistry-Paraffin: CXCR1/IL-8RA Antibody [NBP2-16043] - Human breast carcinoma. CXCR1 stained by CXCR1 antibody [C2C3], C-term diluted at 1:500. Antigen Retrieval: Citrate buffer, pH 6.0, 15 min.



Immunohistochemistry-Paraffin: CXCR1/IL-8RA Antibody [NBP2-16043] - Human hepatoma. CXCR1 antibody [C2C3], C-term dilution: 1:500. Antigen Retrieval: Trilogy™ (EDTA based, pH 8.0) buffer, 15min.



Immunohistochemistry-Paraffin: CXCR1/IL-8RA Antibody [NBP2-16043] - Human esophageal carcinoma. CXCR1 stained by CXCR1 antibody [C2C3], C-term diluted at 1:500. Antigen Retrieval: Citrate buffer, pH 6.0, 15 min.



Publications

Fu GQ, Wang YY, Xu YM, Bian MM et Al. Exosomes derived from vMIP-II-Lamp2b gene-modified M2 cells provide neuroprotection by targeting the injured spinal cord, inhibiting chemokine signals and modulating microglia/macrophage polarization in mice Exp Neurol 2024-04-20 [PMID: 38642665]

Liu F, Liang Y, Sun R et al. Astragalus mongholicus Bunge and Curcuma aromatica Salisb. inhibits liver metastasis of colon cancer by regulating EMT via the CXCL8/CXCR2 axis and PI3K/AKT/mTOR signaling pathway Chinese medicine 2022-08-03 [PMID: 35922850] (WB, Mouse)

Valzania L, Mattee M, Strand M, Brown M Analysis of inflammatory cytokine expression in the urinary tract of BALB/c mice infected with Proteus (P.) mirabilis and enteroaggregative Escherichia (E.) coli (EAEC) strains Folia Microbiol. (Praha) 2019-05-19 [PMID: 31104302] (IF/IHC, Mouse)

Wang X, Luo B, Lu Y et al. The triggering receptor expressed by myeloid cells-1 activates TLR4-MyD88-NF-kB-dependent signaling to aggravate ventilation-induced lung inflammation and injury in mice Cell Tissue Res. 2018-06-05 [PMID: 29869715] (WB, Mouse)





Novus Biologicals USA

10730 E. Briarwood Avenue Centennial, CO 80112

USA

Phone: 303.730.1950 Toll Free: 1.888.506.6887

Fax: 303.730.1966

nb-customerservice@bio-techne.com

Bio-Techne Canada

21 Canmotor Ave Toronto, ON M8Z 4E6

Canada

Phone: 905.827.6400 Toll Free: 855.668.8722 Fax: 905.827.6402

canada.inquires@bio-techne.com

Bio-Techne Ltd

19 Barton Lane Abingdon Science Park Abingdon, OX14 3NB, United Kingdom Phone: (44) (0) 1235 529449

Free Phone: 0800 37 34 15 Fax: (44) (0) 1235 533420 info.EMEA@bio-techne.com

General Contact Information

www.novusbio.com

Technical Support: nb-technical@bio-

techne.com

Orders: nb-customerservice@bio-techne.com

General: novus@novusbio.com

Products Related to NBP2-16043

HAF008 Goat anti-Rabbit IgG Secondary Antibody [HRP]

NB7160 Goat anti-Rabbit IgG (H+L) Secondary Antibody [HRP]

NBP2-24891 Rabbit IgG Isotype Control

H00003577-P01-2ug Recombinant Human CXCR1/IL-8RA GST (N-Term) Protein

Limitations

This product is for research use only and is not approved for use in humans or in clinical diagnosis. Primary Antibodies are guaranteed for 1 year from date of receipt.

For more information on our 100% guarantee, please visit www.novusbio.com/guarantee

Earn gift cards/discounts by submitting a review: www.novusbio.com/reviews/submit/NBP2-16043

Earn gift cards/discounts by submitting a publication using this product: www.novusbio.com/publications

