Product Datasheet IL-22BP/IL22 RA2 Antibody - BSA Free NBP1-85455

Unit Size: 0.1 ml

Store at 4C short term. Aliquot and store at -20C long term. Avoid freeze-thaw cycles.

www.novusbio.com



technical@novusbio.com

Publications: 2

Protocols, Publications, Related Products, Reviews, Research Tools and Images at: www.novusbio.com/NBP1-85455

Updated 2/21/2025 v.20.1

Earn rewards for product reviews and publications.

Submit a publication at www.novusbio.com/publications Submit a review at www.novusbio.com/reviews/destination/NBP1-85455



NBP1-85455

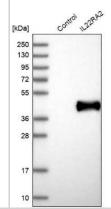
IL-22BP/IL22 RA2 Antibody - BSA Free

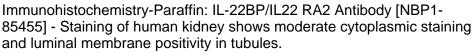
Product Information	
0.1 ml	
Concentrations vary lot to lot. See vial label for concentration. If unlisted please contact technical services.	
Store at 4C short term. Aliquot and store at -20C long term. Avoid freeze-thaw cycles.	
Polyclonal	
0.02% Sodium Azide	
IgG	
Immunogen affinity purified	
PBS (pH 7.2) and 40% Glycerol	
Product Description	
Rabbit	
116379	
IL22RA2	
Human	
This antibody was developed against Recombinant Protein corresponding to amino acids: PNLPYRYQKEKNVSIEDYYELLYRVFIINNSLEKEQKVYEGAHRAVEIEALTPHS SYCVVAEIYQPMLDRRSQRSEERCVEIP	
Product Application Details	
Western Blot, Immunohistochemistry, Immunohistochemistry-Paraffin	
Western Blot 0.04-0.4 ug/ml, Immunohistochemistry 1:200 - 1:500, Immunohistochemistry-Paraffin 1:200 - 1:500	
For IHC-Paraffin, HIER pH 6 retrieval is recommended.	

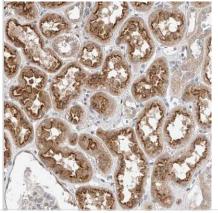


Images

Western Blot: IL-22BP/IL22 RA2 Antibody [NBP1-85455] - Analysis in control (vector only transfected HEK293T lysate) and IL22RA2 overexpression lysate (Co-expressed with a C-terminal myc-DDK tag (3.1 kDa) in mammalian HEK293T cells).







Publications

H Laaksonen, A O Guerreiro-Cacais, M Z Adzemovic et al. The multiple sclerosis risk gene IL22RA2 contributes to a more severe murine autoimmune neuroinflammation. Genes and Immunity 2014-07-10 [PMID: 25008863] (ICC/IF, Mouse)

Ciccia F, Guggino G, Rizzo A et al. IL-22 receptor 1 is over-expressed in primary Sjogren's Syndrome and Sjogrenassociated non-Hodgkin lymphomas and is regulated by IL-18 Clin. Exp. Immunol. 2015-04-16 [PMID: 25880879] (IF/IHC, Human)

www.novusbio.com



Novus Biologicals USA

10730 E. Briarwood Avenue Centennial, CO 80112 USA Phone: 303.730.1950 Toll Free: 1.888.506.6887 Fax: 303.730.1966 nb-customerservice@bio-techne.com

Bio-Techne Canada

21 Canmotor Ave Toronto, ON M8Z 4E6 Canada Phone: 905.827.6400 Toll Free: 855.668.8722 Fax: 905.827.6402 canada.inquires@bio-techne.com

Bio-Techne Ltd

19 Barton Lane Abingdon Science Park Abingdon, OX14 3NB, United Kingdom Phone: (44) (0) 1235 529449 Free Phone: 0800 37 34 15 Fax: (44) (0) 1235 533420 info.EMEA@bio-techne.com

General Contact Information

www.novusbio.com Technical Support: nb-technical@biotechne.com Orders: nb-customerservice@bio-techne.com General: novus@novusbio.com

Products Related to NBP1-85455

NBP1-85455PEP	IL-22BP/IL22 RA2 Recombinant Protein Antigen
HAF008	Goat anti-Rabbit IgG Secondary Antibody [HRP]
NB7160	Goat anti-Rabbit IgG (H+L) Secondary Antibody [HRP]
NBP2-24891	Rabbit IgG Isotype Control

Limitations

This product is for research use only and is not approved for use in humans or in clinical diagnosis. Primary Antibodies are guaranteed for 1 year from date of receipt.

For more information on our 100% guarantee, please visit www.novusbio.com/guarantee

Earn gift cards/discounts by submitting a review: www.novusbio.com/reviews/submit/NBP1-85455

Earn gift cards/discounts by submitting a publication using this product: www.novusbio.com/publications

www.novusbio.com

