Product Datasheet

Factor IX Antibody - BSA Free NBP1-33581

Unit Size: 100 ul

Aliquot and store at -20C or -80C. Avoid freeze-thaw cycles.

www.novusbio.com



technical@novusbio.com

Protocols, Publications, Related Products, Reviews, Research Tools and Images at: www.novusbio.com/NBP1-33581

Updated 2/21/2025 v.20.1

Earn rewards for product reviews and publications.

Submit a publication at www.novusbio.com/publications Submit a review at www.novusbio.com/reviews/destination/NBP1-33581



NBP1-33581

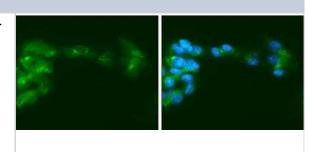
Factor IX Antibody - BSA Free

1 actor IX Antibody - DOA I Te	5
Product Information	
Unit Size	100 ul
Concentration	Concentrations vary lot to lot. See vial label for concentration. If unlisted please contact technical services.
Storage	Aliquot and store at -20C or -80C. Avoid freeze-thaw cycles.
Clonality	Polyclonal
Preservative	0.025% Proclin 300
Isotype	IgG
Purity	Antigen Affinity-purified
Buffer	PBS (pH 7), 20% Glycerol
Target Molecular Weight	52 kDa
Product Description	
Host	Rabbit
Gene ID	2158
Gene Symbol	F9
Species	Human, Mouse, Rat
Reactivity Notes	Immunogen displays the following percentage of sequence identity for non-tested species: Canine (87%), Porcine (87%), Rabbit (82%), Bovine (82%), Feline (83%).
Immunogen	Recombinant protein encompassing a sequence within the center region of human Factor IX. The exact sequence is proprietary.
Product Application Details	
Applications	ELISA, Immunocytochemistry/ Immunofluorescence, Immunohistochemistry, Immunohistochemistry-Paraffin
Recommended Dilutions	ELISA Assay dependent, Immunohistochemistry 1:100-1:1000, Immunocytochemistry/ Immunofluorescence 1:100-1:1000,

Immunohistochemistry-Paraffin 1:100-1:1000

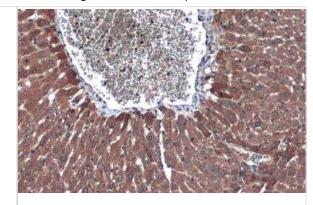
Images

Immunocytochemistry/Immunofluorescence: Factor IX Antibody [NBP1-33581] - HepG2 cells were fixed in 4% paraformaldehyde at RT for 15 min. Green: Factor IX protein stained by Factor IX antibody [N3C3] diluted at 1:500. Blue: Hoechst 33342 staining.

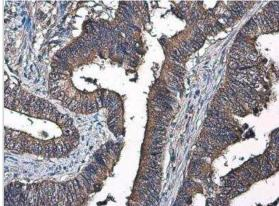




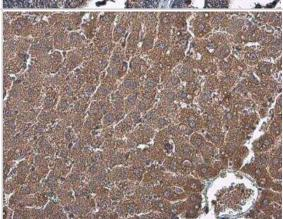
Immunohistochemistry-Paraffin: Factor IX Antibody [NBP1-33581] - Mouse liver. Factor IX stained by Factor IX antibody [N3C3] diluted at 1:500. Antigen Retrieval: Citrate buffer, pH 6.0, 15 min.



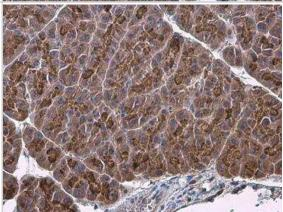
Immunohistochemistry-Paraffin: Factor IX Antibody [NBP1-33581] - Paraffin-embedded human colon cancer. Factor IX antibody [N3C3] diluted at 1:250.



Immunohistochemistry-Paraffin: Factor IX Antibody [NBP1-33581] - Paraffin-embedded rat liver. Factor IX antibody [N3C3] diluted at 1:500.



Immunohistochemistry-Paraffin: Factor IX Antibody [NBP1-33581] - Mouse pancreas. Factor IX antibody [N3C3] diluted at 1:500. Antigen Retrieval: Citrate buffer, pH 6.0, 15 min.





Novus Biologicals USA

10730 E. Briarwood Avenue Centennial, CO 80112 USA

Phone: 303.730.1950 Toll Free: 1.888.506.6887

Fax: 303.730.1966

nb-customerservice@bio-techne.com

Bio-Techne Canada

21 Canmotor Ave Toronto, ON M8Z 4E6

Canada

Phone: 905.827.6400 Toll Free: 855.668.8722 Fax: 905.827.6402

canada.inquires@bio-techne.com

Bio-Techne Ltd

19 Barton Lane Abingdon Science Park Abingdon, OX14 3NB, United Kingdom Phone: (44) (0) 1235 529449

Free Phone: 0800 37 34 15 Fax: (44) (0) 1235 533420 info.EMEA@bio-techne.com

General Contact Information

www.novusbio.com

Technical Support: nb-technical@bio-

techne.com

Orders: nb-customerservice@bio-techne.com

General: novus@novusbio.com

Products Related to NBP1-33581

HAF008 Goat anti-Rabbit IgG Secondary Antibody [HRP]

NB7160 Goat anti-Rabbit IgG (H+L) Secondary Antibody [HRP]

NBP2-24891 Rabbit IgG Isotype Control

1290-IL-010 IL-23A/IL-23 P19 [Unconjugated]

Limitations

This product is for research use only and is not approved for use in humans or in clinical diagnosis. Primary Antibodies are guaranteed for 1 year from date of receipt.

For more information on our 100% guarantee, please visit www.novusbio.com/guarantee

Earn gift cards/discounts by submitting a review: www.novusbio.com/reviews/submit/NBP1-33581

Earn gift cards/discounts by submitting a publication using this product: www.novusbio.com/publications

