Product Datasheet

P2X7/P2RX7 Antibody NBP1-32470

Unit Size: 100 ul

Aliquot and store at -20C or -80C. Avoid freeze-thaw cycles.

www.novusbio.com



technical@novusbio.com

Reviews: 1

Protocols, Publications, Related Products, Reviews, Research Tools and Images at: www.novusbio.com/NBP1-32470

Updated 10/23/2024 v.20.1

Earn rewards for product reviews and publications.

Submit a publication at www.novusbio.com/publications Submit a review at www.novusbio.com/reviews/destination/NBP1-32470



NBP1-32470

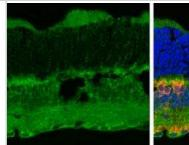
P2X7/P2RX7 Antibody

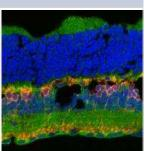
| 100 ul |
|--|
| Concentrations vary lot to lot. See vial label for concentration. If unlisted please contact technical services. |
| Aliquot and store at -20C or -80C. Avoid freeze-thaw cycles. |
| Polyclonal |
| 0.01% Thimerosal |
| IgG |
| Antigen Affinity-purified |
| 0.1M Tris (pH 7), 0.1M Glycine, 10% Glycerol |
| 69 kDa |
| |
| Rabbit |
| 5027 |
| P2RX7 |
| Human, Mouse, Rat |
| Bovine (86%), Guinea pig (83%). |
| Recombinant protein encompassing a sequence within the center region of human P2X7/P2RX7. The exact sequence is proprietary. |
| |
| Immunohistochemistry, Immunohistochemistry-Frozen, Immunohistochemistry-Paraffin |
| Immunohistochemistry 1:100-1:1000, Immunohistochemistry-Paraffin 1:100- |
| |



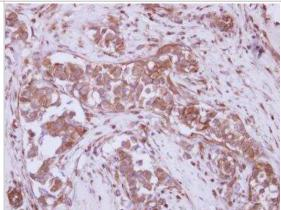
Images

Immunohistochemistry-Frozen: P2X7/P2RX7 Antibody [NBP1-32470] - Frozen sectioned adult mouse retina. Green: P2X7 protein stained by P2X7 antibody diluted at 1:250. Red: Protein kinase C alpha staining. Blue: Fluoroshield with DAPI.

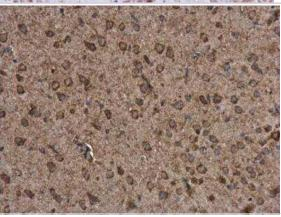




Immunohistochemistry-Paraffin: P2X7/P2RX7 Antibody [NBP1-32470] - Human breast cancer, using P2X7 antibody at 1:250 dilution. Antigen Retrieval: Citrate buffer, pH 6.0, 15 min.



Immunohistochemistry-Paraffin: P2X7/P2RX7 Antibody [NBP1-32470] - Rat brain. P2X7 antibody diluted at 1:500. Antigen Retrieval: Citrate buffer, pH 6.0, 15 min.





Novus Biologicals USA

10730 E. Briarwood Avenue Centennial, CO 80112

USA

Phone: 303.730.1950 Toll Free: 1.888.506.6887

Fax: 303.730.1966

nb-customerservice@bio-techne.com

Bio-Techne Canada

21 Canmotor Ave Toronto, ON M8Z 4E6

Canada

Phone: 905.827.6400 Toll Free: 855.668.8722 Fax: 905.827.6402

canada.inquires@bio-techne.com

Bio-Techne Ltd

19 Barton Lane Abingdon Science Park Abingdon, OX14 3NB, United Kingdom Phone: (44) (0) 1235 529449

Free Phone: 0800 37 34 15 Fax: (44) (0) 1235 533420 info.EMEA@bio-techne.com

General Contact Information

www.novusbio.com

Technical Support: nb-technical@bio-

techne.com

Orders: nb-customerservice@bio-techne.com

General: novus@novusbio.com

Products Related to NBP1-32470

HAF008 Goat anti-Rabbit IgG Secondary Antibody [HRP]

NB7160 Goat anti-Rabbit IgG (H+L) Secondary Antibody [HRP]

NBP2-24891 Rabbit IgG Isotype Control

H00005027-P01-2ug Recombinant Human P2X7/P2RX7 GST (N-Term) Protein

Limitations

This product is for research use only and is not approved for use in humans or in clinical diagnosis. Primary Antibodies are guaranteed for 1 year from date of receipt.

For more information on our 100% guarantee, please visit www.novusbio.com/guarantee

Earn gift cards/discounts by submitting a review: www.novusbio.com/reviews/submit/NBP1-32470

Earn gift cards/discounts by submitting a publication using this product: www.novusbio.com/publications

