# **Product Datasheet**

# GTF2IRD1 Antibody - BSA Free NB100-61055

Unit Size: 100 ul

Store at 4C. Do not freeze.

www.novusbio.com



technical@novusbio.com

Protocols, Publications, Related Products, Reviews, Research Tools and Images at: www.novusbio.com/NB100-61055

Updated 2/21/2025 v.20.1

Earn rewards for product reviews and publications.

Submit a publication at www.novusbio.com/publications
Submit a review at www.novusbio.com/reviews/destination/NB100-61055



# NB100-61055

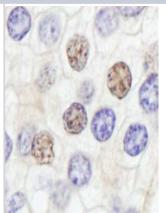
GTF2IRD1 Antibody - BSA Free

CTI ZIRDT Allibody DoATTICE	
Product Information	
Unit Size	100 ul
Concentration	1.0 mg/ml
Storage	Store at 4C. Do not freeze.
Clonality	Polyclonal
Preservative	0.09% Sodium Azide
Isotype	IgG
Purity	Immunogen affinity purified
Buffer	Tris-Citrate/Phosphate (pH 7.0 - 8.0)
Product Description	
Host	Rabbit
Gene ID	9569
Gene Symbol	GTF2IRD1
Species	Human
Immunogen	The immunogen recognized by this antibody maps to a region between residue 650 and 700 of human general transcription factor 2I repeat domain containing 1 using the numbering given in entry NP_057412.1 (GenelD 9569).
Product Application Details	
Applications	Immunohistochemistry, Immunohistochemistry-Paraffin, Immunoprecipitation
Recommended Dilutions	Immunohistochemistry 1:1000- 1:5000, Immunoprecipitation 2-5 ug/mg lysate, Immunohistochemistry-Paraffin 1:10-1:500
Application Notes	Epitope retrieval with citrate buffer pH6.0 is recommended for FFPE tissue sections.

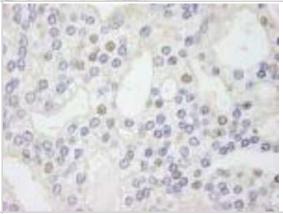


#### **Images**

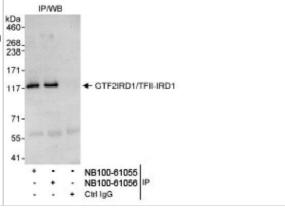
Immunohistochemistry-Paraffin: GTF2IRD1 Antibody [NB100-61055] - Human prostate carcinoma. Antibody used at a dilution of 1:5,000.



Immunohistochemistry-Paraffin: GTF2IRD1 Antibody [NB100-61055] - FFPE section of human prostate carcinoma. Affinity purified rabbit anti-GTF2IRD/TFII-IRD1 used at a dilution of 1:500.



Immunoprecipitation: GTF2IRD1 Antibody [NB100-61055] - WB and Immunoprecipitation: GTF2IRD/TFII-IRD1 Antibody NB100-61055 - Whole cell lysate (1 mg for IP, 20% of IP loaded) from HeLa cells. NB100-61055 used for IP at 3 ug/mg lysate. GTF2IRD1/TFII-IRD1 was also immunoprecipitated by rabbit anti-GTF2IRD1/TFII-IRD1 antibody NB100-60156, which recognizes a downstream epitope.





### **Novus Biologicals USA**

10730 E. Briarwood Avenue Centennial, CO 80112

USA

Phone: 303.730.1950 Toll Free: 1.888.506.6887

Fax: 303.730.1966

nb-customerservice@bio-techne.com

#### **Bio-Techne Canada**

21 Canmotor Ave Toronto, ON M8Z 4E6

Canada

Phone: 905.827.6400 Toll Free: 855.668.8722 Fax: 905.827.6402

canada.inquires@bio-techne.com

#### **Bio-Techne Ltd**

19 Barton Lane Abingdon Science Park Abingdon, OX14 3NB, United Kingdom Phone: (44) (0) 1235 529449

Free Phone: 0800 37 34 15 Fax: (44) (0) 1235 533420 info.EMEA@bio-techne.com

#### **General Contact Information**

www.novusbio.com

Technical Support: nb-technical@bio-

techne.com

Orders: nb-customerservice@bio-techne.com

General: novus@novusbio.com

## **Products Related to NB100-61055**

NBL1-11393 GTF2IRD1 Overexpression Lysate

HAF008 Goat anti-Rabbit IgG Secondary Antibody [HRP]

NB7160 Goat anti-Rabbit IgG (H+L) Secondary Antibody [HRP]

NBP2-24891 Rabbit IgG Isotype Control

#### Limitations

This product is for research use only and is not approved for use in humans or in clinical diagnosis. Primary Antibodies are guaranteed for 1 year from date of receipt.

For more information on our 100% guarantee, please visit www.novusbio.com/guarantee

Earn gift cards/discounts by submitting a review: www.novusbio.com/reviews/submit/NB100-61055

Earn gift cards/discounts by submitting a publication using this product: www.novusbio.com/publications

