Product Datasheet

TLK2 Antibody (2G7) - Azide and BSA Free H00011011-M01

Unit Size: 0.1 mg

Aliquot and store at -20C or -80C. Avoid freeze-thaw cycles.

www.novusbio.com



technical@novusbio.com

Protocols, Publications, Related Products, Reviews, Research Tools and Images at: www.novusbio.com/H00011011-M01

Updated 2/21/2025 v.20.1

Earn rewards for product reviews and publications.

Submit a publication at www.novusbio.com/publications Submit a review at www.novusbio.com/reviews/destination/H00011011-M01



H00011011-M01


TLK2 Antibody (2G7) - Azide and BSA Free

contact technical services. Storage Aliquot and store at -20C or -80C. Avoid freeze-thaw cycles. Clonality Monoclonal Clone 2G7 Preservative No Preservative Isotype IgG1 Kappa Purity IgG purified Buffer In 1x PBS, pH 7.4 Product Description Mouse Host Mouse Gene ID 11011 Gene Symbol TLK2 Species Human Reactivity Notes Human. Other species not tested. Species Human. Reactivity Notes Human. 2 (AH444925, 1 a.a. ~ 126 a.a) partial recombinant protein with GST tag. MW of the GST tag alone is 26 KDa. MWS of the GST tag alone is 26 KDa. Notes This product is produced by and distributed for Abnova, a company based in Taiwan. Product Application Details Western Blot, ELISA, Immunohistochemistry/Immunofluorescence, Immunohistochemistry/Immunofluorescence, Immunohistochemistry/Paraffin Recommended Dilutions Western Blot 1:500, ELISA, Immunohistochemistry/Paraffin		
Concentration Concentrations vary lot to lot. See vial label for concentration. If unlisted please contact technical services. Storage Aliquot and store at -20C or -80C. Avoid freeze-thaw cycles. Clonality Monoclonal Clone 2G7 Preservative No Preservative Isotype IgG1 Kappa Purity IgG purified Buffer In 1x PBS, pH 7.4 Product Description Mouse Gene ID 11011 Gene Symbol TLK2 Species Human Reactivity Notes Human. Other species not tested. Specificity/Sensitivity TLK2 (AAH44925, 1 a.a. ~ 126 a.a) partial recombinant protein with GST tag. MW of the GST tag alone is 26 KDa. MEELHSL.DPRROELLEARFTGVGVSKGTPRGHKISDYFEFAGGSAPGTSPGRSVFVARSSPQHSLSNPLPRRVEQP Notes This product is produced by and distributed for Abnova, a company based in Taiwan. Taiwan. Product Application Details Western Blot, ELISA, Immunocytochemistry/ Immunofluorescence, Immunohistochemistry/ Immunofluorescence, Immunohistochemistry/ Paraffin Recommended Dilutions Western Blot, 1:500, ELISA, Immunohistochemistry/ Paraffin	Product Information	
contact technical services. Storage Aliquot and store at -20C or -80C. Avoid freeze-thaw cycles. Clonality Monoclonal Clone 2G7 Preservative No Preservative Isotype IgG1 Kappa Purity IgG purified Buffer In 1x PBS, pH 7.4 Product Description Mouse Host Mouse Gene ID 11011 Gene Symbol TLK2 Species Human Reactivity Notes Human. Other species not tested. Specificity/Sensitivity TLK2 - tousled-like kinase 2 Immunogen TLK2 (AAH44925, 1 a.a. ~ 126 a.a) partial recombinant protein with GST tag. MW of the GST tag alone is 26 KDa. MWS of the GST tag alone is 26 KDa. MWS SPOHSLSNPLPERAGGSAPGTSPGRSVF VARSSPOHSLCSVGSLSDKEVETT KKQNDQRNRKRKAEPYETSQGKGTPRGHKISDYFEFAGGSAPGTSPGRSVF VARSSPOHSLSNPLPRRVEOP Notes This product is produced by and distributed for Abnova, a company based in Taiwan. Product Application Details Western Blot, ELISA, Immunohistochemistry/ Immunofluorescence, Immunohistochemistry, Immunocytochemistry/ Immunofluorescence, Immunohistochemistry/-Paraffin Recommended Dilutions Western Blot 1:500, ELISA, Immunohistochemistry/-Paraffin Recommended Dilutions Antibody reac	Unit Size	0.1 mg
Clonality Monoclonal Clone 2G7 Preservative No Preservative Isotype IgG1 Kappa Purity IgG purified Buffer In 1x PBS, pH 7.4 Product Description Mouse Gene ID 11011 Gene Symbol TLK2 Species Human Reactivity Notes Human. Other species not tested. Species Human Reactivity Notes Human. Other species not tested. Specificity/Sensitivity TLK2 - tousled-like kinase 2 Immunogen TLK2 (AAH44925, 1 a.a. ~ 126 a.a) partial recombinant protein with GST tag. MW of the GST tag alone is 26 KDa. MEELHSLDPRRQELLEARFTGQVSKGPLNSESSNQSLCSVGSLSDKEVETTK KKQNDQRNRKRKAEPYETSQGKGTPRGHKISDYFEFAGGSAPGTSPGRSVF VARSSPQHSLSNPLPRRVEQP Notes This product is produced by and distributed for Abnova, a company based in Taiwan. Product Application Details Western Blot, ELISA, Immunocytochemistry/Immunofluorescence, Immunohistochemistry, Immunocytochemistry/Paraffin Recommended Dilutions Western Blot, ELISA, Immunohistochemistry, Paraffin Recommended Dilutions Western Blot 1:500, ELISA, Immunohistochemistry.	Concentration	Concentrations vary lot to lot. See vial label for concentration. If unlisted please contact technical services.
Clone2G7PreservativeNo PreservativeIsotypeIgG KappaPurityIgG purifiedBufferIn 1x PBS, pH 7.4Product DescriptionMouseHostMouseGene ID11011Gene SymbolTLK2SpeciesHumanReactivity NotesHuman. Other species not tested.Specificity/SensitivityTLK2 - tousled-like kinase 2ImmunogenTLK2 (AAH44925, 1 a.a. ~ 126 a.a) partial recombinant protein with GST tag. MW of the GST tag alone is 26 KDa. MEELHSLDPRROELLEARFTGVGVSKGPLNSESSNQSLCSVGSLSDKEVETER KKQNDQRNRKRKAEPYETSQGKGTENGSHKISDYFEFAGGSAPGTSPGRSVF VARSSPQHSLSNPLPRRVEQPNotesThis product is produced by and distributed for Abnova, a company based in Taiwan.Product Application DetailsWestern Blot, ELISA, Immunohistochemistry-ParaffinRecommended DilutionsWestern Blot, ELISA, Immunohistochemistry-ParaffinApplication NotesAntibody reactive against cell lysate and recombinant protein for Western Blot.	Storage	Aliquot and store at -20C or -80C. Avoid freeze-thaw cycles.
Preservative No Preservative Isotype IgG1 Kappa Purity IgG purified Buffer In 1x PBS, pH 7.4 Product Description Host Host Mouse Gene ID 11011 Gene Symbol TLK2 Species Human Reactivity Notes Human. Other species not tested. Specificity/Sensitivity TLK2 - tousled-like kinase 2 Immunogen TLK2 (AAH44925, 1 a.a. ~ 126 a.a) partial recombinant protein with GST tag. MW of the GST tag alone is 26 KDa. MEELHSLDPRROELLEARFTGVGVSKGPLNSESSNQSLCSVGSLSDKEVETE KKQNDQRNRKRKAEPYETSQGKGTPRGHKISDYFEFAGGSAPGTSPGRSVFVARSSPQHSLSNPLPRRVEQP Notes This product is produced by and distributed for Abnova, a company based in Taiwan. Product Application Details Western Blot, ELISA, Immunochistochemistry-Paraffin Applications Western Blot, ELISA, Immunohistochemistry-Paraffin Recommended Dilutions Western Blot, ELISA, Immunohistochemistry-Paraffin Application Notes Antibody reactive against cell lysate and recombinant protein for Western Blot.	Clonality	Monoclonal
Isotype IgG1 Kappa Purity IgG purified Buffer In 1x PBS, pH 7.4 Product Description House Host Mouse Gene ID 11011 Gene Symbol TLK2 Species Human Reactivity Notes Human. Other species not tested. Specificity/Sensitivity TLK2 - tousled-like kinase 2 Immunogen TLK2 (AAH44925, 1 a.a. ~ 126 a.a) partial recombinant protein with GST tag. MW of the GST tag alone is 26 KDa. MEELHSLDPRRQELLEARFTGVGVSKGPLNSESSNQSLCSVGSLSDKEVETFKKGNDQRNRKRKAEPYETSQGKGTPRGHKISDYFEFAGGSAPGTSPGRSVFVARSSPQHSLSNPLPRRVEQP Notes This product is produced by and distributed for Abnova, a company based in Taiwan. Product Application Details Western Blot, ELISA, Immunocytochemistry/ Immunofluorescence, Immunohistochemistry, Immunocytochemistry/ Immunofluorescence, Immunohistochemistry, Immunocytochemistry/ Immunofluorescence, Applications Western Blot 1:500, ELISA, Immunohistochemistry-Paraffin Recommended Dilutions Western Blot 1:500, ELISA, Immunohistochemistry-Paraffin Application Notes Antibody reactive against cell lysate and recombinant protein for Western Blot.	Clone	2G7
Purity IgG purified Buffer In 1x PBS, pH 7.4 Product Description Mouse Gene ID 11011 Gene Symbol TLK2 Species Human Reactivity Notes Human. Other species not tested. Specificity/Sensitivity TLK2 - tousled-like kinase 2 Immunogen TLK2 (AAH44925, 1 a.a. ~ 126 a.a) partial recombinant protein with GST tag. MW of the GST tag alone is 26 KDa. MEELHSLDPRRQELLEARFTGVGVSKGPLNSESSNQSLCSVGSLSDKEVETFKKQNDQRNRKRKAEPYETSQGKGTPRGHKISDYFEFAGGSAPGTSPGRSVFVARSSPQHSLSNPLPRRVEQP Notes This product is produced by and distributed for Abnova, a company based in Taiwan. Product Application Details Western Blot, ELISA, Immunocytochemistry/ Immunofluorescence, Immunohistochemistry, Immunocytochemistry, Immunocytochemistry/ Immunofluorescence, Immunohistochemistry-Paraffin Recommended Dilutions Western Blot 1:500, ELISA, Immunohistochemistry, Immunocytochemistry/ Immunofluorescence, Immunohistochemistry-Paraffin Application Notes Antibody reactive against cell lysate and recombinant protein for Western Blot.	Preservative	No Preservative
Buffer In 1x PBS, pH 7.4 Product Description Mouse Gene ID 11011 Gene Symbol TLK2 Species Human Reactivity Notes Human. Other species not tested. Specificity/Sensitivity TLK2 - tousled-like kinase 2 Immunogen TLK2 (AAH44925, 1 a.a. ~ 126 a.a) partial recombinant protein with GST tag. MW of the GST tag alone is 26 KDa. MEELHSLDPRRQELLEARFTGVGVSKGPLNSESSNQSLCSVGSLSDKEVETFKKQNDQRNRKRKAEPYETSQGKGTPRGHKISDYFEFAGGSAPGTSPGRSVFVARSSPQHSLSNPLPRRVEQP Notes This product is produced by and distributed for Abnova, a company based in Taiwan. Product Application Details Western Blot, ELISA, Immunocytochemistry/Immunofluorescence, Immunofluorescence, Immunohistochemistry, Immunocytochemistry/Immunofluorescence, Immunohistochemistry, Immunocytochemistry/Immunocytochemistry/Immunofluorescence, Antibody reactive against cell lysate and recombinant protein for Western Blot.	Isotype	IgG1 Kappa
Product Description Host Mouse Gene ID 11011 Gene Symbol TLK2 Species Human Reactivity Notes Human. Other species not tested. Specificity/Sensitivity TLK2 - tousled-like kinase 2 Immunogen TLK2 (AAH44925, 1 a.a. ~ 126 a.a) partial recombinant protein with GST tag. MW of the GST tag alone is 26 KDa. MEELHSLDPRRQELLEARFTGVGVSKGPLNSESSNQSLCSVGSLSDKEVETF KKQNDQRNRKRKAEPYETSQGKGTPRGHKISDYFEFAGGSAPGTSPGRSVF VARSSPQHSLSNPLPRRVEQP Notes This product is produced by and distributed for Abnova, a company based in Taiwan. Product Application Details Western Blot, ELISA, Immunocytochemistry/Immunofluorescence, Immunohistochemistry, Immunohistochemistry-Paraffin Recommended Dilutions Western Blot 1:500, ELISA, Immunohistochemistry-Paraffin Application Notes Antibody reactive against cell lysate and recombinant protein for Western Blot.	Purity	IgG purified
Host Mouse Gene ID 11011 Gene Symbol TLK2 Species Human Reactivity Notes Human. Other species not tested. Specificity/Sensitivity TLK2 - tousled-like kinase 2 Immunogen TLK2 (AAH44925, 1 a.a. ~ 126 a.a) partial recombinant protein with GST tag. MW of the GST tag alone is 26 KDa. MEELHSLDPRRQELLEARFTGVGVSKGPLNSESSNQSLCSVGSLSDKEVETFKKQNDQRNRKKKAEPYETSQGKGTPRGHKISDYFEFAGGSAPGTSPGRSVFVARSSPQHSLSNPLPRRVEQP Notes This product is produced by and distributed for Abnova, a company based in Taiwan. Product Application Details Western Blot, ELISA, Immunocytochemistry/ Immunofluorescence, Immunohistochemistry, Immunohistochemistry-Paraffin Recommended Dilutions Western Blot 1:500, ELISA, Immunohistochemistry.Paraffin Application Notes Antibody reactive against cell lysate and recombinant protein for Western Blot.	Buffer	In 1x PBS, pH 7.4
Gene ID 11011 Gene Symbol TLK2 Species Human Reactivity Notes Human. Other species not tested. Specificity/Sensitivity TLK2 - tousled-like kinase 2 Immunogen TLK2 (AAH44925, 1 a.a. ~ 126 a.a) partial recombinant protein with GST tag. MW of the GST tag alone is 26 KDa. MEELHSLDPRRQELLEARFTGVGVSKGPLNSESSNQSLCSVGSLSDKEVETF KKQNDQRNRKRKAEPYETSQGKGTPRGHKISDYFEFAGGSAPGTSPGRSVF VARSSPQHSLSNPLPRRVEQP Notes This product is produced by and distributed for Abnova, a company based in Taiwan. Product Application Details Western Blot, ELISA, Immunocytochemistry/ Immunofluorescence, Immunohistochemistry, Immunohistochemistry, Immunocytochemistry/ Mestern Blot 1:500, ELISA, Immunohistochemistry, Immunocytochemistry/ Immunofluorescence, Immunohistochemistry, Paraffin Recommended Dilutions Western Blot 1:500, ELISA, Immunohistochemistry, Immunocytochemistry/ Immunofluorescence, Immunohistochemistry-Paraffin Application Notes Antibody reactive against cell lysate and recombinant protein for Western Blot.	Product Description	
Gene Symbol TLK2 Species Human Reactivity Notes Human. Other species not tested. Specificity/Sensitivity TLK2 - tousled-like kinase 2 Immunogen TLK2 (AAH44925, 1 a.a. ~ 126 a.a) partial recombinant protein with GST tag. MW of the GST tag alone is 26 KDa. MEELHSLDPRRQELLEARFTGVGVSKGPLNSESSNQSLCSVGSLSDKEVETF KKQNDQRNRKRKAEPYETSQGKGTPRGHKISDYFEFAGGSAPGTSPGRSVF VARSSPQHSLSNPLPRRVEQP Notes This product is produced by and distributed for Abnova, a company based in Taiwan. Product Application Details Western Blot, ELISA, Immunocytochemistry/ Immunofluorescence, Immunohistochemistry, Immunohistochemistry-Paraffin Recommended Dilutions Western Blot 1:500, ELISA, Immunohistochemistry-Paraffin Application Notes Antibody reactive against cell lysate and recombinant protein for Western Blot.	Host	Mouse
SpeciesHumanReactivity NotesHuman. Other species not tested.Specificity/SensitivityTLK2 - tousled-like kinase 2ImmunogenTLK2 (AAH44925, 1 a.a. ~ 126 a.a) partial recombinant protein with GST tag. MW of the GST tag alone is 26 KDa. MEELHSLDPRRQELLEARFTGVGVSKGPLNSESSNQSLCSVGSLSDKEVETF KKQNDQRNRKRKAEPYETSQGKGTPRGHKISDYFEFAGGSAPGTSPGRSVF VARSSPQHSLSNPLPRRVEQPNotesThis product is produced by and distributed for Abnova, a company based in Taiwan.Product Application DetailsWestern Blot, ELISA, Immunocytochemistry/ Immunofluorescence, Immunohistochemistry, Immunohistochemistry-ParaffinRecommended DilutionsWestern Blot 1:500, ELISA, Immunohistochemistry, Immunocytochemistry/ Immunofluorescence, Immunohistochemistry-ParaffinApplication NotesAntibody reactive against cell lysate and recombinant protein for Western Blot.	Gene ID	11011
Reactivity NotesHuman. Other species not tested.Specificity/SensitivityTLK2 - tousled-like kinase 2ImmunogenTLK2 (AAH44925, 1 a.a. ~ 126 a.a) partial recombinant protein with GST tag. MW of the GST tag alone is 26 KDa. MEELHSLDPRRQELLEARFTGVGVSKGPLNSESSNQSLCSVGSLSDKEVETF KKQNDQRNRKRKAEPYETSQGKGTPRGHKISDYFEFAGGSAPGTSPGRSVF VARSSPQHSLSNPLPRRVEQPNotesThis product is produced by and distributed for Abnova, a company based in Taiwan.Product Application DetailsWestern Blot, ELISA, Immunocytochemistry/ Immunofluorescence, Immunohistochemistry, Immunohistochemistry-ParaffinRecommended DilutionsWestern Blot 1:500, ELISA, Immunohistochemistry, Immunocytochemistry/ Immunofluorescence, Immunohistochemistry-ParaffinApplication NotesAntibody reactive against cell lysate and recombinant protein for Western Blot.	Gene Symbol	TLK2
Specificity/Sensitivity TLK2 - tousled-like kinase 2 Immunogen TLK2 (AAH44925, 1 a.a. ~ 126 a.a) partial recombinant protein with GST tag. MW of the GST tag alone is 26 KDa. MEELHSLDPRRQELLEARFTGVGVSKGPLNSESSNQSLCSVGSLSDKEVETE KKQNDQRNRKRKAEPYETSQGKGTPRGHKISDYFEFAGGSAPGTSPGRSVF VARSSPQHSLSNPLPRRVEQP Notes This product is produced by and distributed for Abnova, a company based in Taiwan. Product Application Details Western Blot, ELISA, Immunocytochemistry/ Immunofluorescence, Immunohistochemistry, Immunohistochemistry-Paraffin Recommended Dilutions Western Blot 1:500, ELISA, Immunohistochemistry. Paraffin Application Notes Antibody reactive against cell lysate and recombinant protein for Western Blot.	Species	Human
ImmunogenTLK2 (AAH44925, 1 a.a. ~ 126 a.a) partial recombinant protein with GST tag. MW of the GST tag alone is 26 KDa. MEELHSLDPRRQELLEARFTGVGVSKGPLNSESSNQSLCSVGSLSDKEVETE KKQNDQRNRKRKAEPYETSQGKGTPRGHKISDYFEFAGGSAPGTSPGRSVF VARSSPQHSLSNPLPRRVEQPNotesThis product is produced by and distributed for Abnova, a company based in Taiwan.Product Application DetailsWestern Blot, ELISA, Immunocytochemistry/ Immunofluorescence, Immunohistochemistry, Immunohistochemistry, Immunocytochemistry, Immunocytochemistry/ Immunohistochemistry, Immunohistochemistry, Immunocytochemistry/ Immunofluorescence, Immunohistochemistry-ParaffinRecommended DilutionsWestern Blot 1:500, ELISA, Immunohistochemistry, Paraffin Application NotesApplication NotesAntibody reactive against cell lysate and recombinant protein for Western Blot.	Reactivity Notes	Human. Other species not tested.
MW of the GST tag alone is 26 KDa. MEELHSLDPRRQELLEARFTGVGVSKGPLNSESSNQSLCSVGSLSDKEVETF KKQNDQRNRKRKAEPYETSQGKGTPRGHKISDYFEFAGGSAPGTSPGRSVF VARSSPQHSLSNPLPRRVEQP Notes This product is produced by and distributed for Abnova, a company based in Taiwan. Product Application Details Applications Western Blot, ELISA, Immunocytochemistry/ Immunofluorescence, Immunohistochemistry, Immunohistochemistry-Paraffin Recommended Dilutions Western Blot 1:500, ELISA, Immunohistochemistry, Immunocytochemistry/ Immunofluorescence, Immunohistochemistry-Paraffin Application Notes Antibody reactive against cell lysate and recombinant protein for Western Blot.	Specificity/Sensitivity	TLK2 - tousled-like kinase 2
Taiwan. Product Application Details Applications Western Blot, ELISA, Immunocytochemistry/ Immunofluorescence, Immunohistochemistry, Immunohistochemistry-Paraffin Recommended Dilutions Western Blot 1:500, ELISA, Immunohistochemistry, Immunocytochemistry/ Immunofluorescence, Immunofluorescence, Immunohistochemistry-Paraffin Application Notes Antibody reactive against cell lysate and recombinant protein for Western Blot.	Immunogen	MW of the GST tag alone is 26 KDa. MEELHSLDPRRQELLEARFTGVGVSKGPLNSESSNQSLCSVGSLSDKEVETPE KKQNDQRNRKRKAEPYETSQGKGTPRGHKISDYFEFAGGSAPGTSPGRSVPP
ApplicationsWestern Blot, ELISA, Immunocytochemistry/ Immunofluorescence, Immunohistochemistry, Immunohistochemistry-ParaffinRecommended DilutionsWestern Blot 1:500, ELISA, Immunohistochemistry, Immunocytochemistry/ Immunofluorescence, Immunohistochemistry-ParaffinApplication NotesAntibody reactive against cell lysate and recombinant protein for Western Blot.	Notes	
Immunohistochemistry, Immunohistochemistry-ParaffinRecommended DilutionsWestern Blot 1:500, ELISA, Immunohistochemistry, Immunocytochemistry/ Immunofluorescence, Immunohistochemistry-ParaffinApplication NotesAntibody reactive against cell lysate and recombinant protein for Western Blot.	Product Application Details	
Immunofluorescence, Immunohistochemistry-ParaffinApplication NotesAntibody reactive against cell lysate and recombinant protein for Western Blot.	Applications	
	Recommended Dilutions	
and ELISA.	Application Notes	Has also been used for immunofluoresence, immunohistochemistry (paraffin),



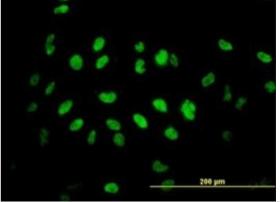
Images

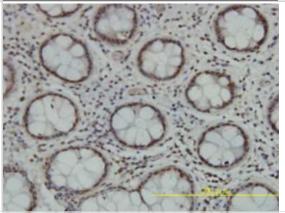
Western Blot: TLK2 Antibody (2G7) [H00011011-M01] - TLK2 expression in Hela NE (Cat # L013V3).



Immunocytochemistry/Immunofluorescence: TLK2 Antibody (2G7) [H00011011-M01] - Analysis of monoclonal antibody to TLK2 on HeLa cell. Antibody concentration 10 ug/ml.

Immunohistochemistry-Paraffin: TLK2 Antibody (2G7) [H00011011-M01] - Analysis of monoclonal antibody to TLK2 on formalin-fixed paraffinembedded human colon tissue. Antibody concentration 5 ug/ml.









Novus Biologicals USA

10730 E. Briarwood Avenue Centennial, CO 80112 USA Phone: 303.730.1950 Toll Free: 1.888.506.6887 Fax: 303.730.1966 nb-customerservice@bio-techne.com

Bio-Techne Canada

21 Canmotor Ave Toronto, ON M8Z 4E6 Canada Phone: 905.827.6400 Toll Free: 855.668.8722 Fax: 905.827.6402 canada.inquires@bio-techne.com

Bio-Techne Ltd

19 Barton Lane Abingdon Science Park Abingdon, OX14 3NB, United Kingdom Phone: (44) (0) 1235 529449 Free Phone: 0800 37 34 15 Fax: (44) (0) 1235 533420 info.EMEA@bio-techne.com

General Contact Information

www.novusbio.com Technical Support: nb-technical@biotechne.com Orders: nb-customerservice@bio-techne.com General: novus@novusbio.com

Products Related to H00011011-M01

HAF007	Goat anti-Mouse IgG Secondary Antibody [HRP]
NB720-B	Rabbit anti-Mouse IgG (H+L) Secondary Antibody [Biotin]
NBP1-43319-0.5mg	Mouse IgG1 Kappa Isotype Control (P3.6.2.8.1)
NBL1-16948	TLK2 Overexpression Lysate

Limitations

This product is for research use only and is not approved for use in humans or in clinical diagnosis. Primary Antibodies are guaranteed for 1 year from date of receipt.

For more information on our 100% guarantee, please visit www.novusbio.com/guarantee

Earn gift cards/discounts by submitting a review: www.novusbio.com/reviews/submit/H00011011-M01

Earn gift cards/discounts by submitting a publication using this product: www.novusbio.com/publications

www.novusbio.com

