# **Product Datasheet**

# ZNF259 Antibody (6F7) - Azide and BSA Free H00008882-M01

Unit Size: 0.1 mg

Aliquot and store at -20C or -80C. Avoid freeze-thaw cycles.

www.novusbio.com



technical@novusbio.com

Protocols, Publications, Related Products, Reviews, Research Tools and Images at: www.novusbio.com/H00008882-M01

Updated 2/21/2025 v.20.1

Earn rewards for product reviews and publications.

Submit a publication at www.novusbio.com/publications
Submit a review at www.novusbio.com/reviews/destination/H00008882-M01



# H00008882-M01

**Application Notes** 

ZNF259 Antibody (6F7) - Azide and BSA Free

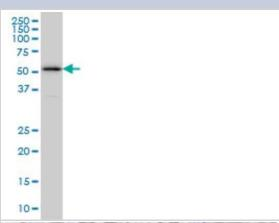
2141 233 Willipody (or 1) Wilde and Box 11ee	
Product Information	
Unit Size	0.1 mg
Concentration	Concentrations vary lot to lot. See vial label for concentration. If unlisted please contact technical services.
Storage	Aliquot and store at -20C or -80C. Avoid freeze-thaw cycles.
Clonality	Monoclonal
Clone	6F7
Preservative	No Preservative
Isotype	IgG2a Kappa
Purity	IgG purified
Buffer	In 1x PBS, pH 7.4
Product Description	
Description	Quality control test: Antibody Reactive Against Recombinant Protein.
Host	Mouse
Gene ID	8882
Gene Symbol	ZPR1
Species	Human
Specificity/Sensitivity	ZNF259 (6F7)
Immunogen	ZNF259 (NP_003895, 361 a.a. ~ 459 a.a) partial recombinant protein with GST tag. MW of the GST tag alone is 26 KDa. IRELVTKNPFTLGDSSNPGQTERLQEFSQKMDQIIEGNMKAHFIMDDPAGNSYLQNVYAPEDDPEMKVERYKRTFDQNEELGLNDMKTEGYEAGLAPQR
Notes	This product is produced by and distributed for Abnova, a company based in Taiwan.
Product Application Details	
Applications	Western Blot, ELISA, Immunohistochemistry, Immunohistochemistry-Paraffin, Sandwich ELISA
Recommended Dilutions	Western Blot, ELISA, Immunohistochemistry, Immunohistochemistry-Paraffin, Sandwich ELISA
4	



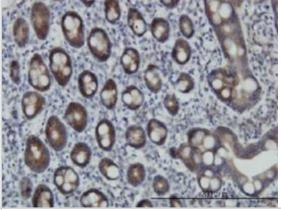
Antibody reactivity against cell lysate and recombinant protein for WB. It has also been used for IHC-P and ELISA.

# **Images**

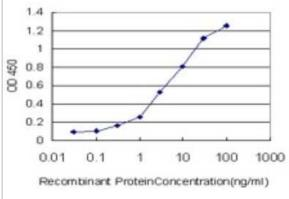
Western Blot: ZNF259 Antibody (6F7) [H00008882-M01] - ZNF259 monoclonal antibody (M01), clone 6F7 Analysis of ZNF259 expression in Jurkat.



Immunohistochemistry-Paraffin: ZNF259 Antibody (6F7) [H00008882-M01] - Analysis of monoclonal antibody to ZNF259 on formalin-fixed paraffin-embedded human small Intestine. Antibody concentration 3 ug/ml.



Sandwich ELISA: ZNF259 Antibody (6F7) [H00008882-M01] - Detection limit for recombinant GST tagged ZNF259 is approximately 0.3ng/ml as a capture antibody.





### **Novus Biologicals USA**

10730 E. Briarwood Avenue Centennial, CO 80112

USA

Phone: 303.730.1950 Toll Free: 1.888.506.6887

Fax: 303.730.1966

nb-customerservice@bio-techne.com

#### **Bio-Techne Canada**

21 Canmotor Ave Toronto, ON M8Z 4E6

Canada

Phone: 905.827.6400 Toll Free: 855.668.8722 Fax: 905.827.6402

canada.inquires@bio-techne.com

#### **Bio-Techne Ltd**

19 Barton Lane Abingdon Science Park Abingdon, OX14 3NB, United Kingdom Phone: (44) (0) 1235 529449

Free Phone: 0800 37 34 15 Fax: (44) (0) 1235 533420 info.EMEA@bio-techne.com

#### **General Contact Information**

www.novusbio.com

Technical Support: nb-technical@bio-

techne.com

Orders: nb-customerservice@bio-techne.com

General: novus@novusbio.com

# Products Related to H00008882-M01

HAF007 Goat anti-Mouse IgG Secondary Antibody [HRP]

NB720-B Rabbit anti-Mouse IgG (H+L) Secondary Antibody [Biotin]

NBP1-96981-0.5mg Mouse IgG2a Kappa Isotype Control (M2AK)

H00008882-P01-10ug Recombinant Human ZNF259 GST (N-Term) Protein

#### Limitations

This product is for research use only and is not approved for use in humans or in clinical diagnosis. Primary Antibodies are guaranteed for 1 year from date of receipt.

For more information on our 100% guarantee, please visit www.novusbio.com/guarantee

Earn gift cards/discounts by submitting a review: www.novusbio.com/reviews/submit/H00008882-M01

Earn gift cards/discounts by submitting a publication using this product: www.novusbio.com/publications

