# **Product Datasheet**

# KHSRP Antibody (4C10) - Azide and BSA Free H00008570-M01

Unit Size: 0.1 mg

Aliquot and store at -20C or -80C. Avoid freeze-thaw cycles.

www.novusbio.com



technical@novusbio.com

Protocols, Publications, Related Products, Reviews, Research Tools and Images at: www.novusbio.com/H00008570-M01

Updated 2/21/2025 v.20.1

Earn rewards for product reviews and publications.

Submit a publication at www.novusbio.com/publications
Submit a review at www.novusbio.com/reviews/destination/H00008570-M01



# H00008570-M01

KHSRP Antibody (4C10) - Azide and BSA Free

, ,	
<b>Product Information</b>	
Unit Size	0.1 mg
Concentration	Concentrations vary lot to lot. See vial label for concentration. If unlisted please contact technical services.
Storage	Aliquot and store at -20C or -80C. Avoid freeze-thaw cycles.
Clonality	Monoclonal
Clone	4C10
Preservative	No Preservative
Isotype	IgG2b Kappa
Purity	IgG purified
Buffer	In 1x PBS, pH 7.4
Product Description	

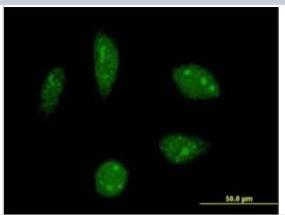
Quality control test: Antibody Reactive Against Recombinant Protein.
Mouse
8570
KHSRP
Human
KHSRP - KH-type splicing regulatory protein (FUSE binding protein 2)
KHSRP (NP_003676, 151 a.a. ~ 239 a.a) partial recombinant protein with GST tag. MW of the GST tag alone is 26 KDa.  VPDGMVGLIIGRGGEQINKIQQDSGCKVQISPDSGGLPERSVSLTGAPESVQKA KMMLDDIVSRGRGGPPGQFHDNANGGQNGTVQEIM
This product is produced by and distributed for Abnova, a company based in Taiwan.

<b>Product Application Details</b>	
Applications	Western Blot, ELISA, Immunocytochemistry/ Immunofluorescence, Immunohistochemistry, Immunohistochemistry-Paraffin, Sandwich ELISA
Recommended Dilutions	Western Blot, ELISA, Immunohistochemistry, Immunocytochemistry/ Immunofluorescence, Immunohistochemistry-Paraffin, Sandwich ELISA
Application Notes	Antibody reactivity against recombinant protein for WB. It has been used for IHC-P and ELISA.

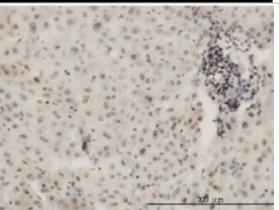


#### **Images**

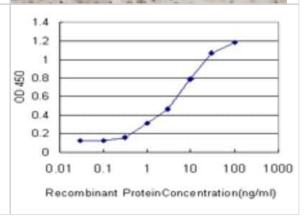
Immunocytochemistry/Immunofluorescence: KHSRP Antibody (4C10) [H00008570-M01] - Analysis of monoclonal antibody to KHSRP on HeLa cell . Antibody concentration 10 ug/ml.



Immunohistochemistry-Paraffin: KHSRP Antibody (4C10) [H00008570-M01] - Analysis of monoclonal antibody to KHSRP on formalin-fixed paraffin-embedded human liver. Antibody concentration 3 ug/ml.



Sandwich ELISA: KHSRP Antibody (4C10) [H00008570-M01] - Detection limit for recombinant GST tagged KHSRP is approximately 0.3ng/ml as a capture antibody.





### **Novus Biologicals USA**

10730 E. Briarwood Avenue Centennial, CO 80112

USA

Phone: 303.730.1950 Toll Free: 1.888.506.6887

Fax: 303.730.1966

nb-customerservice@bio-techne.com

#### **Bio-Techne Canada**

21 Canmotor Ave Toronto, ON M8Z 4E6

Canada

Phone: 905.827.6400 Toll Free: 855.668.8722 Fax: 905.827.6402

canada.inquires@bio-techne.com

#### **Bio-Techne Ltd**

19 Barton Lane Abingdon Science Park Abingdon, OX14 3NB, United Kingdom Phone: (44) (0) 1235 529449

Free Phone: 0800 37 34 15 Fax: (44) (0) 1235 533420 info.EMEA@bio-techne.com

#### **General Contact Information**

www.novusbio.com

Technical Support: nb-technical@bio-

techne.com

Orders: nb-customerservice@bio-techne.com

General: novus@novusbio.com

## Products Related to H00008570-M01

HAF007 Goat anti-Mouse IgG Secondary Antibody [HRP]

NB720-B Rabbit anti-Mouse IgG (H+L) Secondary Antibody [Biotin]
NBP1-43317-0.5mg Mouse IgG2b Kappa Light Chain Isotype Control (MG2b)
H00008570-Q01-10ug Recombinant Human KHSRP GST (N-Term) Protein

#### Limitations

This product is for research use only and is not approved for use in humans or in clinical diagnosis. Primary Antibodies are guaranteed for 1 year from date of receipt.

For more information on our 100% guarantee, please visit www.novusbio.com/guarantee

Earn gift cards/discounts by submitting a review: www.novusbio.com/reviews/submit/H00008570-M01

Earn gift cards/discounts by submitting a publication using this product: www.novusbio.com/publications

