Product Datasheet

FADS1 Antibody (2D9) - Azide and BSA Free H00003992-M04

Unit Size: 0.1 mg

Aliquot and store at -20C or -80C. Avoid freeze-thaw cycles.

www.novusbio.com



technical@novusbio.com

Protocols, Publications, Related Products, Reviews, Research Tools and Images at: www.novusbio.com/H00003992-M04

Updated 2/21/2025 v.20.1

Earn rewards for product reviews and publications.

Submit a publication at www.novusbio.com/publications
Submit a review at www.novusbio.com/reviews/destination/H00003992-M04



H00003992-M04

FADS1 Antibody (2D9) - Azide and BSA Free

TABET Attibudy (200) Azide dila boxti lee		
Product Information		
Unit Size	0.1 mg	
Concentration	Concentrations vary lot to lot. See vial label for concentration. If unlisted please contact technical services.	
Storage	Aliquot and store at -20C or -80C. Avoid freeze-thaw cycles.	
Clonality	Monoclonal	
Clone	2D9	
Preservative	No Preservative	
Isotype	IgG2a Kappa	
Purity	IgG purified	
Buffer	In 1x PBS, pH 7.4	
Product Description		
Description	Quality control test: Antibody Reactive Against Recombinant Protein.	

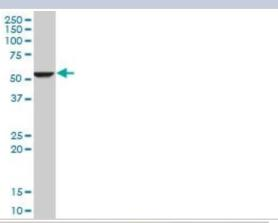
Product Description	
Description	Quality control test: Antibody Reactive Against Recombinant Protein.
Host	Mouse
Gene ID	3992
Gene Symbol	FADS1
Species	Human
Specificity/Sensitivity	FADS1 - fatty acid desaturase 1 (2D9)
Immunogen	FADS1 (NP_037534, 1 a.a. ~ 99 a.a) partial recombinant protein with GST tag. MW of the GST tag alone is 26 KDa. MAPDPVAAETAAQGPTPRYFTWDEVAQRSGCEERWLVIDRKVYNISEFTRRH PGGSRVISHYAGQDATDPFVAFHINKGLVKKYMNSLLIGELSPEQPS
Notes	This product is produced by and distributed for Abnova, a company based in Taiwan.

Product Application Details	
Applications	Western Blot, ELISA, Immunohistochemistry, Immunohistochemistry-Paraffin, Sandwich ELISA
Recommended Dilutions	Western Blot 1:500, ELISA, Immunohistochemistry, Immunohistochemistry- Paraffin, Sandwich ELISA
Application Notes	Antibody reactivity against cell lysate and recombinant protein for WB. It has also been used for ELISA.

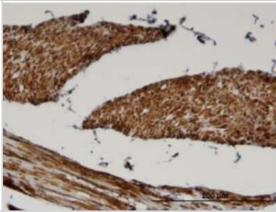


Images

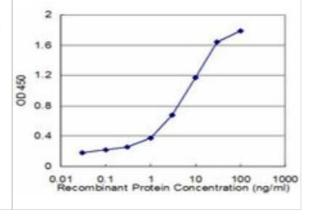
Western Blot: FADS1 Antibody (2D9) [H00003992-M04] - Analysis of expression in Hela S3 NE (Cat # L013V3).



Immunohistochemistry-Paraffin: FADS1 Antibody (2D9) [H00003992-M04] - Analysis of monoclonal antibody to FADS1 on formalin-fixed paraffin-embedded human skeletal muscle. Antibody concentration 3 ug/ml



Sandwich ELISA: FADS1 Antibody (2D9) [H00003992-M04] - Detection limit for recombinant GST tagged FADS1 is approximately 0.03ng/ml as a capture antibody.





Novus Biologicals USA

10730 E. Briarwood Avenue Centennial, CO 80112

USA

Phone: 303.730.1950 Toll Free: 1.888.506.6887

Fax: 303.730.1966

nb-customerservice@bio-techne.com

Bio-Techne Canada

21 Canmotor Ave Toronto, ON M8Z 4E6

Canada

Phone: 905.827.6400 Toll Free: 855.668.8722 Fax: 905.827.6402

canada.inquires@bio-techne.com

Bio-Techne Ltd

19 Barton Lane Abingdon Science Park Abingdon, OX14 3NB, United Kingdom Phone: (44) (0) 1235 529449

Free Phone: 0800 37 34 15 Fax: (44) (0) 1235 533420 info.EMEA@bio-techne.com

General Contact Information

www.novusbio.com

Technical Support: nb-technical@bio-

techne.com

Orders: nb-customerservice@bio-techne.com

General: novus@novusbio.com

Products Related to H00003992-M04

HAF007 Goat anti-Mouse IgG Secondary Antibody [HRP]

NB720-B Rabbit anti-Mouse IgG (H+L) Secondary Antibody [Biotin]

NBP1-96981-0.5mg Mouse IgG2a Kappa Isotype Control (M2AK)

H00003992-Q01-10ug Recombinant Human FADS1 GST (N-Term) Protein

Limitations

This product is for research use only and is not approved for use in humans or in clinical diagnosis. Primary Antibodies are guaranteed for 1 year from date of receipt.

For more information on our 100% guarantee, please visit www.novusbio.com/guarantee

Earn gift cards/discounts by submitting a review: www.novusbio.com/reviews/submit/H00003992-M04

Earn gift cards/discounts by submitting a publication using this product: www.novusbio.com/publications

