Product Datasheet

CD3 zeta Antibody - Azide and BSA Free H00000919-D01P

Unit Size: 0.1 mg

Aliquot and store at -20C or -80C. Avoid freeze-thaw cycles.

www.novusbio.com



technical@novusbio.com

Protocols, Publications, Related Products, Reviews, Research Tools and Images at: www.novusbio.com/H00000919-D01P

Updated 2/21/2025 v.20.1

Earn rewards for product reviews and publications.

Submit a publication at www.novusbio.com/publications Submit a review at www.novusbio.com/reviews/destination/H00000919-D01P



H00000919-D01P

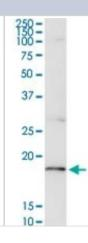
CD3 zeta Antibody - Azide and BSA Free

-	
Product Information	
Unit Size	0.1 mg
Concentration	Concentrations vary lot to lot. See vial label for concentration. If unlisted please contact technical services.
Storage	Aliquot and store at -20C or -80C. Avoid freeze-thaw cycles.
Clonality	Polyclonal
Preservative	No Preservative
Isotype	IgG
Purity	Protein A purified
Buffer	PBS (pH 7.4)
Product Description	
Description	Quality control test: Antibody reactive against mammalian transfected lysate.
Host	Rabbit
Gene ID	919
Gene Symbol	CD247
Species	Human, Mouse, Rat
Specificity/Sensitivity	CD247 - CD247 molecule,
Immunogen	CD247 (NP_932170.1, 1 a.a 164 a.a.) full-length human protein. MKWKALFTAAILQAQLPITEAQSFGLLDPKLCYLLDGILFIYGVILTALFLRVKFSR SADAPAYQQGQNQLYNELNLGRREEYDVLDKRRGRDPEMGGKPQRRKNPQE GLYNELQKDKMAEAYSEIGMKGERRRGKGHDGLYQGLSTATKDTYDALHMQA LPPR
Notes	This product is produced by and distributed for Abnova, a company based in Taiwan.
Product Application Details	
Applications	Western Blot, Proximity Ligation Assay
Recommended Dilutions	Western Blot, Proximity Ligation Assay
Application Notes	Antibody reactivity against Recombinant Protein with GST tag on ELISA and WB and also on transfected lysate in WB. GST tag alone is used as a negative

Images

Western Blot: CD3 zeta Antibody [H00000919-D01P] - Analysis of CD247 expression in rat brain.

control.

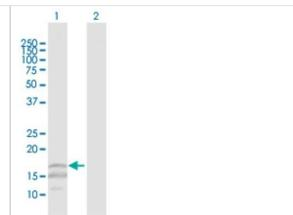




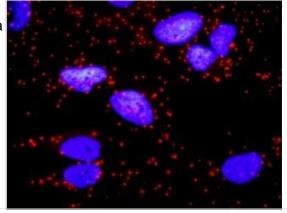
Western Blot: CD3 zeta Antibody [H00000919-D01P] - Analysis of CD247 expression in IMR-32.	250 - 150 - 100 - 75 -
	50 -
	37-
	-
	25-
	20-
	15-
Western Plat: CD2 zeta Antibady [H00000010 D01D] Analysis of	10-
Western Blot: CD3 zeta Antibody [H00000919-D01P] - Analysis of CD247 expression in Raw 264.7.	250 - 150 - 100 -
	75 -
	50 -
	37-
	25-
	20-
	15-
	10-
Western Blot: CD3 zeta Antibody [H00000919-D01P] - Analysis of	250 - 150 -
CD247 expression in mouse kidney.	100 -
	75 - 50 -
	37 -
	25-
	20-
	15-
	10-
Western Blot: CD3 zeta Antibody [H00000919-D01P] - Analysis of CD247 expression in mouse brain.	250 - 150 -
	100 - 75 -
	50 -
	37 -
	25-
	25-
	15-
	10
	10-



Western Blot: CD3 zeta Antibody [H00000919-D01P] - Analysis of CD247 expression in transfected 293T cell line by CD247 polyclonal antibody.Lane 1: CD247 transfected lysate(18.70 KDa).Lane 2: Non-transfected lysate.



Proximity Ligation Assay: CD3 zeta Antibody [H00000919-D01P] -Analysis of protein-protein interactions between CD247 and CD3E. HeLa cells were stained with anti-CD247 rabbit purified polyclonal 1:1200 and anti-CD3E mouse monoclonal antibody 1:50. Each red dot represents the detection of protein-protein interaction complex, and nuclei were counterstained with DAPI (blue).







Novus Biologicals USA

10730 E. Briarwood Avenue Centennial, CO 80112 USA Phone: 303.730.1950 Toll Free: 1.888.506.6887 Fax: 303.730.1966 nb-customerservice@bio-techne.com

Bio-Techne Canada

21 Canmotor Ave Toronto, ON M8Z 4E6 Canada Phone: 905.827.6400 Toll Free: 855.668.8722 Fax: 905.827.6402 canada.inquires@bio-techne.com

Bio-Techne Ltd

19 Barton Lane Abingdon Science Park Abingdon, OX14 3NB, United Kingdom Phone: (44) (0) 1235 529449 Free Phone: 0800 37 34 15 Fax: (44) (0) 1235 533420 info.EMEA@bio-techne.com

General Contact Information

www.novusbio.com Technical Support: nb-technical@biotechne.com Orders: nb-customerservice@bio-techne.com General: novus@novusbio.com

Products Related to H00000919-D01P

NBP2-22747	Recombinant Human CD3 zeta His Protein
NBP2-24891	Rabbit IgG Isotype Control
NB7160	Goat anti-Rabbit IgG (H+L) Secondary Antibody [HRP]
HAF008	Goat anti-Rabbit IgG Secondary Antibody [HRP]

Limitations

This product is for research use only and is not approved for use in humans or in clinical diagnosis. Primary Antibodies are guaranteed for 1 year from date of receipt.

For more information on our 100% guarantee, please visit www.novusbio.com/guarantee

Earn gift cards/discounts by submitting a review: www.novusbio.com/reviews/submit/H00000919-D01P

Earn gift cards/discounts by submitting a publication using this product: www.novusbio.com/publications

www.novusbio.com

