Product Datasheet

Langerin/CD207 Antibody (205C1) - Azide and BSA Free DDX0370P-100

Unit Size: 0.1 mg

Store at -20C. Avoid freeze-thaw cycles.

www.novusbio.com



technical@novusbio.com

Publications: 9

Protocols, Publications, Related Products, Reviews, Research Tools and Images at: www.novusbio.com/DDX0370P-100

Updated 2/21/2025 v.20.1

Earn rewards for product reviews and publications.

Submit a publication at www.novusbio.com/publications
Submit a review at www.novusbio.com/reviews/destination/DDX0370P-100



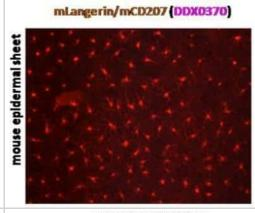
DDX0370P-100

Langerin/CD207 Antibody (205C1) - Azide and BSA Free


Langerin/CD207 Antibody (205C1) - Azide and BSA Free	
Product Information	
Unit Size	0.1 mg
Concentration	0.5 mg/ml
Storage	Store at -20C. Avoid freeze-thaw cycles.
Clonality	Monoclonal
Clone	205C1
Preservative	No Preservative
Isotype	IgM
Purity	Ion exchange chromatography
Buffer	Tris-NaCl (pH 8.0)
Product Description	
Host	Mouse
Gene ID	50489
Gene Symbol	CD207
Species	Mouse
Immunogen	Langerin/CD207 was used as immunogen.
Notes	This product is manufactured by Eurobio Scientific (formerly Dendritics) and distributed by Novus Biologicals.
Product Application Details	
Applications	Flow Cytometry, Immunocytochemistry/ Immunofluorescence, Chromatin Immunoprecipitation (ChIP)
Recommended Dilutions	Flow Cytometry 1:10-1:1000, Immunocytochemistry/ Immunofluorescence, Chromatin Immunoprecipitation (ChIP)

Images


Immunocytochemistry/Immunofluorescence: Langerin/CD207 Antibody (205C1) [DDX0370P-100] - Mouse epidermal sheet



Flow Cytometry: Langerin/CD207 Antibody (205C1) [DDX0370P-100] - Murine langerhans cells



Chromatin Immunoprecipitation: Langerin/CD207 Antibody (205C1) [DDX0370P-100] - IF on acetone-fixed ear epidermalsheet



Publications

Luckashenak N et al. Rho-family GTPase Cdc42 controls migration of Langerhans cells in vivo. J Immunol 2013-01-01 [PMID: 23209325]

Hitzler M et al. Human Langerhans cells control Th cells via programmed death-ligand 1 in response to bacterial stimuli and nickel-induced contact allergy. PLoS One 2012-01-01 [PMID: 23056446]

Iram N et al. Age-related changes in expression and function of Toll-like receptors in human skin. Development 2012-11-01 [PMID: 23034637]

Segura E et al. Characterization of resident and migratory dendritic cells in human lymph nodes. J Exp Med 2012-04-09 [PMID: 22430490]

Rochereau N et al. Phenotypic localization of distinct DC subsets in mouse Peyer Patch. Vaccine 2011-05-09 [PMID: 21439318]

Douillard P et al. Mouse lymphoid tissue contains distinct subsets of langerin/CD207 dendritic cells, only one of which represents epidermal-derived Langerhans cells. J Invest Dermatol 2005-11-01 [PMID: 16297200]

Kissenpfennig A et al. Disruption of the langerin/CD207 gene abolishes Birbeck granules without a marked loss of Langerhans cell function. Mol Cell Biol 2005-01-01 [PMID: 15601833]

Movassagh M et al. Selective accumulation of mature DC-Lamp+ dendritic cells in tumor sites is associated with efficient T-cell-mediated antitumor response and control of metastatic dissemination in melanoma. Cancer Res 2004-03-15 [PMID: 15026362]

Valladeau J et al. Identification of mouse langerin/CD207 in Langerhans cells and some dendritic cells of lymphoid tissues. J Immunol 2002-01-15 [PMID: 11777972]





Novus Biologicals USA

10730 E. Briarwood Avenue Centennial, CO 80112

USA

Phone: 303.730.1950 Toll Free: 1.888.506.6887

Fax: 303.730.1966

nb-customerservice@bio-techne.com

Bio-Techne Canada

21 Canmotor Ave Toronto, ON M8Z 4E6

Canada

Phone: 905.827.6400 Toll Free: 855.668.8722 Fax: 905.827.6402

canada.inquires@bio-techne.com

Bio-Techne Ltd

19 Barton Lane Abingdon Science Park Abingdon, OX14 3NB, United Kingdom Phone: (44) (0) 1235 529449

Free Phone: 0800 37 34 15 Fax: (44) (0) 1235 533420 info.EMEA@bio-techne.com

General Contact Information

www.novusbio.com

Technical Support: nb-technical@bio-

techne.com

Orders: nb-customerservice@bio-techne.com

General: novus@novusbio.com

Products Related to DDX0370P-100

HAF007 Goat anti-Mouse IgG Secondary Antibody [HRP]

NB720-B Rabbit anti-Mouse IgG (H+L) Secondary Antibody [Biotin]

NBP2-62224 Mouse IgM Isotype Control (PFR-03)

NBP2-52050-0.1mg Recombinant Human Langerin/CD207 His Protein

Limitations

This product is for research use only and is not approved for use in humans or in clinical diagnosis. Primary Antibodies are guaranteed for 1 year from date of receipt.

For more information on our 100% guarantee, please visit www.novusbio.com/guarantee

Earn gift cards/discounts by submitting a review: www.novusbio.com/reviews/submit/DDX0370P-100

Earn gift cards/discounts by submitting a publication using this product: www.novusbio.com/publications

