# **Product Datasheet**

# DC-LAMP Antibody (109G3) - Azide and BSA Free DDX0193P-100

Unit Size: 0.1 mg

Store at -20C. Avoid freeze-thaw cycles.

www.novusbio.com



technical@novusbio.com

**Publications: 5** 

Protocols, Publications, Related Products, Reviews, Research Tools and Images at: www.novusbio.com/DDX0193P-100

Updated 2/21/2025 v.20.1

Earn rewards for product reviews and publications.

Submit a publication at www.novusbio.com/publications
Submit a review at www.novusbio.com/reviews/destination/DDX0193P-100



# DDX0193P-100

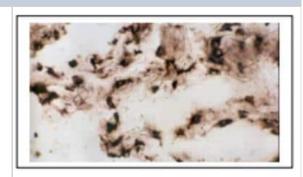
DC-LAMP Antibody (109G3) - Az	ide and BSA Free
Product Information	
Unit Size	0.1 mg
Concentration	0.5 mg/ml
Storage	Store at -20C. Avoid freeze-thaw cycles.
Clonality	Monoclonal
Clone	109G3
Preservative	No Preservative
Isotype	IgG1
Purity	Ion exchange chromatography
Buffer	Tris-NaCl (pH 8.0)
Product Description	
Host	Mouse
Gene ID	27074
Gene Symbol	LAMP3
Species	Human
Reactivity Notes	Human
Immunogen	DC-LAMP/CD208 was used as immunogen.
Notes	This product is manufactured by Eurobio Scientific (formerly Dendritics) and distributed by Novus Biologicals.
Product Application Details	
Applications	Flow Cytometry, Immunohistochemistry, Immunohistochemistry-Frozen, Immunohistochemistry-Paraffin
December ded Dilutions	Flavy Cystama atm 4.40 4.4000 January a shipto ab a miatm 4.40 4.500

Applications	Immunohistochemistry-Paraffin
Recommended Dilutions	Flow Cytometry 1:10-1:1000, Immunohistochemistry 1:10-1:500, Immunohistochemistry-Paraffin, Immunohistochemistry-Frozen 1:10-1:500

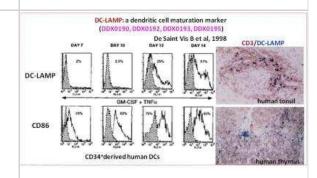


#### **Images**

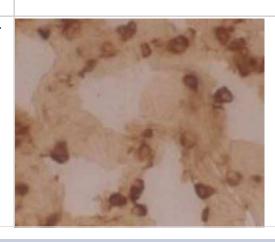
Immunohistochemistry: DC-LAMP Antibody (109G3) [DDX0193P-100] - Cryosection of human lung type II pneumocytes stained with purified 109G3+goat anti-mouse-HRP



Immunohistochemistry-Paraffin: DC-LAMP Antibody (109G3) [DDX0193P-100] - DC-LAMP: dendritic cell maturation marker



Immunohistochemistry: DC-LAMP Antibody (109G3) [DDX0193P-100] - Analysis of human lung frozen section with clone 109G3 (DX0193)



#### **Publications**

Warner BD, Carbognani A, Franco L et Al. LIGHTCURVE ANALYSIS OF THE NEAR-EARTH ASTEROID 2015 TB145 Minor Planet Bull 2016-01-01 [PMID: 32455372]

Warner BD, Harris AW, Pravec P et Al. LIGHTCURVE PHOTOMETRY OPPORTUNITIES: 2014 JULY-SEPTEMBER Minor Planet Bull 2014-01-01 [PMID: 32457962]

de Saint Vis B et al. A novel lysosome-associated membrane glycoprotein, DC-LAMP, induced upon DC maturation, is transiently expressed in MHC class II compartment. Immunity 1998-09-01 [PMID: 9768752]

Elliot B et al. Long-term protective effect of mature DC-LAMP+ dendritic cell accumulation in sentinel lymph nodes containing micrometastatic melanoma. Clin Cancer Res 2007-07-01 [PMID: 17606713]

Movassagh M et al. Selective accumulation of mature DC-Lamp+ dendritic cells in tumor sites is associated with efficient T-cell-mediated antitumor response and control of metastatic dissemination in melanoma. Cancer Res 2004-03-15 [PMID: 15026362]





## **Novus Biologicals USA**

10730 E. Briarwood Avenue Centennial, CO 80112

USA

Phone: 303.730.1950 Toll Free: 1.888.506.6887

Fax: 303.730.1966

nb-customerservice@bio-techne.com

#### **Bio-Techne Canada**

21 Canmotor Ave Toronto, ON M8Z 4E6

Canada

Phone: 905.827.6400 Toll Free: 855.668.8722 Fax: 905.827.6402

Fax: 905.827.6402

canada.inquires@bio-techne.com

#### **Bio-Techne Ltd**

19 Barton Lane Abingdon Science Park Abingdon, OX14 3NB, United Kingdom Phone: (44) (0) 1235 529449

Free Phone: 0800 37 34 15 Fax: (44) (0) 1235 533420 info.EMEA@bio-techne.com

#### **General Contact Information**

www.novusbio.com

Technical Support: nb-technical@bio-

techne.com

Orders: nb-customerservice@bio-techne.com

General: novus@novusbio.com

## **Products Related to DDX0193P-100**

HAF007 Goat anti-Mouse IgG Secondary Antibody [HRP]

NB720-B Rabbit anti-Mouse IgG (H+L) Secondary Antibody [Biotin]

NBP1-97005-0.5mg Mouse IgG1 Isotype Control (MG1)

NBP2-52299-0.05mg Recombinant Human DC-LAMP His Protein

#### Limitations

This product is for research use only and is not approved for use in humans or in clinical diagnosis. Primary Antibodies are guaranteed for 1 year from date of receipt.

For more information on our 100% guarantee, please visit www.novusbio.com/guarantee

Earn gift cards/discounts by submitting a review: www.novusbio.com/reviews/submit/DDX0193P-100

Earn gift cards/discounts by submitting a publication using this product: www.novusbio.com/publications

